

TABLE OF CONTENTS

Discover NHL Winter Classic	
#NHLStats Pack	
Quick Clicks	
Chicago Blackhawks	
St. Louis Blues	
Outdoor NHL Game Experience	
Roots of a Rivalry	
#NHLStats from NHL EDGE	
The Countdown to New Year's Eve	9
History of Outdoor NHL Games	
Complete List of Outdoor NHL Games	
Results, Weather and Attendance	
Attendance Breakdown	
2024 Navy Federal Credit Union NHL Stadium Series (NYI-NYR)	
2024 Navy Federal Credit Union NHL Stadium Series (NJD-PHI)	
2024 Discover NHL Winter Classic	
2023 Tim Hortons NHL Heritage Classic	
2023 Navy Federal Credit Union NHL Stadium Series	
2023 Discover NHL Winter Classic	
2022 Tim Hortons NHL Heritage Classic	
2022 Navy Federal Credit Union NHL Stadium Series	
2022 Discover NHL Winter Classic	
NHL Outdoors at Lake Tahoe (Honda NHL Outdoors Sunday)	
NHL Outdoors at Lake Tahoe (Bridgestone NHL Outdoors Saturday)	
2020 Navy Federal Credit Union NHL Stadium Series	
2020 Bridgestone NHL Winter Classic	
2019 Tim Hortons NHL Heritage Classic	
2019 Coors Light NHL Stadium Series	
2019 Bridgestone NHL Winter Classic	
2018 Coors Light NHL Stadium Series	
2018 Bridgestone NHL Winter Classic	
2017 Scotiabank NHL100 Classic	
2017 Coors Light NHL Stadium Series	
2017 Bridgestone NHL Winter Classic	
2017 Scotiabank NHL Centennial Classic	
2016 Tim Hortons NHL Heritage Classic	
2016 Coors Light NHL Stadium Series (Colorado)	
2016 Coors Light NHL Stadium Series (Minnesota)	
2016 Bridgestone NHL Winter Classic	
2015 Coors Light NHL Stadium Series	
2015 Bridgestone NHL Winter Classic	
2014 Tim Hortons NHL Heritage Classic	
2014 Coors Light NHL Stadium Series (Chicago)	
2014 Coors Light NHL Stadium Series (New York)	
2014 Coors Light NHL Stadium Series (New York)	
2014 Coors Light NHL Stadium Series (Los Angeles)	
2014 Bridgestone NHL Winter Classic	
2012 Bridgestone NHL Winter Classic	
2011 Tim Hortons NHL Heritage Classic	
2011 Bridgestone NHL Winter Classic	
2010 Bridgestone NHL Winter Classic	
2009 Bridgestone NHL Winter Classic	
2008 AMP Energy NHL Winter Classic	
2003 Molson Canadian NHL Heritage Classic	38

Outdoor NHL Game Records and Registers Team Records	39
Skater Records	40
Goaltender Records	43
Skater Register	
Goaltender Register	58
Head Coach Register	60
Standings and Trends	61
More Information	
Building an Ice Rink for an Outdoor NHL Game	62



All Statistics Through Games Played Dec. 19

- * A pair of longtime rivals are set to clash in the Discover NHL Winter Classic when the Blackhawks play host to the Blues at Wrigley Field, the historic home of MLB's Chicago Cubs, on Tuesday, Dec. 31 (5 p.m. ET / 4 p.m. CT, TNT, truTV, MAX, SN, TVAS).
- * With New Year's Eve set to host the Winter Classic for the first time, 2024 is the NHL's first calendar year to both begin and end with an outdoor game.
- * The Blackhawks and Blues, franchises separated by roughly 300 miles, have shared the same division for all but one season since 1970-71 and will combine to produce the first Winter Classic rematch (also 2017).
- * Chicago's **Connor Bedard**, with the 2023-24 Calder Memorial Trophy already on his mantel, has his sights on adding to his NHL résumé and becoming the third teenager in NHL history to score in an outdoor game.
- * St. Louis' **Jordan Kyrou** produced a record-setting performance during his outdoor game debut at the 2022 Winter Classic (2-2—4) and now sits within striking distance of the NHL record for most career outdoor points.
- * The Blackhawks and Blues return outdoors and will produce the first Winter Classic rematch, following a St. Louis victory in the 2017 edition of the event at Busch Stadium (4-1 W).



- * The Discover NHL Winter Classic will mark Chicago's seventh appearance in an outdoor game (1-5-0 in 6 GP), breaking a tie with Pittsburgh (2-3-1 in 6 GP) and Philadelphia (1-4-1 in 6 GP) for the most by one team in League history.
- * St. Louis is 2-0-0 in its previous two outdoor game appearances after also earning a victory against Minnesota in the 2022 Winter Classic an event that saw **Jordan Kyrou** (2-2—4) set an NHL record for points in an outdoor game.
- * The Blues can join the Rangers (5) and Capitals (3) as the third franchise to win each of its first three or more appearances in an outdoor game.
- * Illinois (also 2009 WC and 2014 SS) is set to become the fourth U.S. state to host at least three outdoor games, following New York (4: 2008 WC, 2 at 2014 SS and 2018 WC), Pennsylvania (4: 2011 WC, 2012 WC, 2017 SS and 2019 SS) and Massachusetts (3: 2010 WC, 2016 WC and 2023 WC).

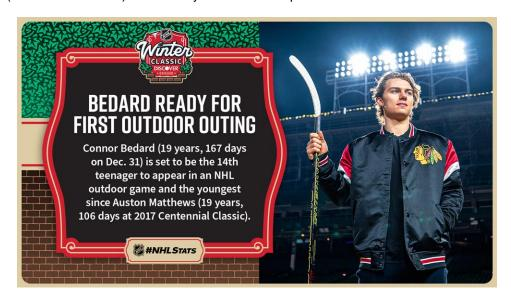
* * * * *

QUICK CLICKS

- * NHL.com Winter Classic Hub
- * Media Schedule of Events (requires access to Media.NHL.com)
- * Uniforms
- * Entertainment
- * Wrigley Field Rendering
- * Fan Village
- * Legacy Project
- * "Road To The Discover NHL Winter Classic presented by Enterprise"
- * Outdoor NHL Game Results
- * Outdoor NHL Game Standings
- * Outdoor NHL Game Records: <u>Teams</u> / <u>Skaters</u> / <u>Goaltenders</u>
- * Outdoor NHL Game Registers: Skaters / Goaltenders

CHICAGO BLACKHAWKS

* In a campaign that already has seen **Connor Bedard** become the third Blackhawks teenager with at least 80 career points (also **Eddie Olczyk**: 129 and **Patrick Kane**: 94), the 19-year-old is set to skate in his first outdoor game and can become the sixth-youngest player in League history to appear in one. The No. 1 pick in the 2023 NHL Draft will be 19 years, 167 days at the time the puck drops for the Discover NHL Winter Classic and can become just the fourth teenager to register a point at an outdoor game – **Auston Matthews** (2-0—2 at 2017 CC), **Mitch Marner** (1-0—1 at 2017 CC) and **Connor McDavid** (0-1—1 at 2016 HC) are the only ones to accomplish the feat to date.



- * The Winter Classic will conclude Bedard's first full calendar year in the NHL, a span that has seen the Blackhawks forward post 14-40—54 in 65 regular-season games (through Dec. 19). He is one of 13 teenagers in League history with 40 or more assists in a calendar year a list that includes three other active players: **Sidney Crosby** (81 in 2006 and 43 in 2007), McDavid (54 in 2016) and **Nathan MacKinnon** (41 in 2014).
- * **Teuvo Teravainen** is set to appear in his first of two marquee NHL events in a span of nearly 50 days as he will join Finland at the 4 Nations Face-Off in February following his third career outdoor game (2016 SS w/ CHI and 2023 SS w/ CAR).

- * Alec Martinez has the most outdoor game experience on Chicago's roster (1-0—1 in 4 GP) and is one of two Blackhawks with an outdoor goal (also Teravainen: 1-1—2 in 2 GP). He can become the sixth defenseman to appear in at least five outdoor contests and the second to score multiple times Samuel Girard (2-0—2 in 2 GP) is the only blueliner to do so to date.
- * Newly named Blackhawks head coach **Anders Sorensen**, the first Swedish-born head coach in NHL history, is set to join another short list when he guides his team out onto the ice at Wrigley Field. Only three rookie head coaches in League history have been behind the bench for an outdoor game to date, including one with Chicago: **Jeremy Colliton** (2019 WC w/ CHI), **Phil Housley** (2018 WC w/ BUF) and **Jeff Blashill** (2016 SS w/ DET). Blashill is the only one of that group to earn a victory.

* * * * * *

ST. LOUIS BLUES 🔽

- * **Jordan Kyrou** enters Wrigley Field with the most career points in outdoor games among all players on both rosters after he set a single-outdoor game record at the 2022 Winter Classic (2-2—4). The Blues forward can become the second player in NHL history to register at least five points in a span of two outdoor games after **David Pastrnak** did so between the 2019 Winter Classic and 2021 NHL Outdoors at Lake Tahoe (4-1—5 in 2 GP).
- * Kyrou, with his sights set on becoming the eighth player in League history with at least five career points in outdoor games, also can join rare company with another game-winning goal. **Brad Richards** (2012 WC and 2016 SS) is the only player to register multiple winners outdoors.
- * **Brandon Saad** (1-1—2 in 5 GP) has appeared in five outdoor games, including three with the Blackhawks, and is one of 17 players on the Blues' roster with experience in an outdoor NHL game (minimum: 1 GP in 2024-25). The 14-season veteran can tie the second-most games played outdoors in League history; **James van Riemsdyk** (3-3—6 in 7 GP) paces the group.
- * **Jordan Binnington** (1-0-0) can become the ninth goaltender in NHL history to play outdoors as a franchise's all-time wins leader and can do so after he surpassed his agent, **Mike Liut** (151), on Nov. 27. Five of those goaltenders earned a win in those contests: **Jonathan Quick** (2x), **Craig Anderson**, **Tuukka Rask** and **Andrei Vasilevskiy**.



* Jim Montgomery will make his second appearance as a head coach in an outdoor game after he guided the Bruins during the 2023 Winter Classic. Montgomery can become the seventh head coach in NHL history to earn a win in each of his first two or more outdoor appearances. Alain Vigneault (3 GP), Bruce Boudreau (2 GP), Bruce Cassidy (2 GP), Claude Julien (2 GP), Michel Therrien (2 GP) and Barry Trotz (2 GP) are the only ones to do so to date.

NHL OUTDOOR GAME EXPERIENCE

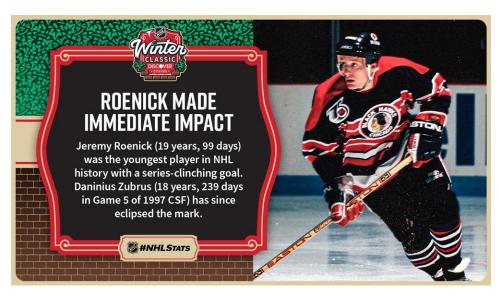
Minimum: 1 GP in 2024-25

CHICAGO BLACKHAWKS Skater ATHANASIOU, Andreas BRODIE, TJ DICKINSON, Jason FOLIGNO, Nick HALL, Taylor MAROON, Patrick MARTINEZ, Alec MIKHEYEV, Ilya MURPHY, Connor SMITH, Craig TERAVAINEN, Teuvo	S (12) GP 2 2 1 1 1 3 4 1 1 3 2	G 0 0 0 0 0 0 1 0 0	A 0 1 1 0 1 0 0 0 0 2 1	P 0 1 1 0 1 0 0 0 2 2	+/1 -1 1 E E E -1 1	PIM 0 4 0 0 0 0 7 0 10 0 0 0 0 0 0	CGY 2019 DAL 2020 BOS 2023 BOS 2023 ANA 2014 LAK 2014 TOR 2022 CHI 2019 NSH 2020	8 8 -, EDM 2016, TBL 2022 , LAK 2020, VGK 2021, VGK 2024
Goaltender MRAZEK, Petr	GP 2	W 1	L 1	T 0	_	AA SV .55 .89		Team(s) DET 2014, DET 2016, DET 2017, TOR 202
ST. LOUIS BLUES (18)			*	*	*	* *		
Skater	GP	G	Α	Р	+/-	PIM	Team(s)	
BROBERG, Philip	1	0	0	0	1	0	EDM 2023	3
BUCHNEVICH, Pavel	2	0	1	1	1	0		3, STL 2022
FAKSA, Radek	1	0	1	1	1	2	DAL 2020	
FAULK, Justin FOWLER, Cam	1 1	0 0	0 0	0 0	E 1	0 0	STL 2022 ANA 2014	
HOLLOWAY, Dylan	1	0	0	0	Ė	0	EDM 2023	
JOSEPH, Mathieu	1	Ö	0	0	Ē	2	TBL 2022	,
KYROU, Jordan	1	2	2	4	1	0	STL 2022	
LEDDY, Nick	1	0	1	1	3	0	CHI 2014	
PARAYKO, Colton	2	0	0	0	E	2		, STL 2022
PERUNOVICH, Scott	1	0	0	0	E	0	STL 2022	W 004 T 04 W 004 0 004 0 0 0 0 0 0 0 0 0 0 0 0
SAAD, Brandon SCHENN, Brayden	5 2	1 1	1 1	2 2	6 E	2 0	CHI 2014, CI PHI 2012,	HI 2015, CHI 2019, COL 2021, STL 2022
SUNDQVIST, Oskar	1	0	0	0	-1	0	STL 2012,	F111 2017
SUTER, Ryan	1	0	0	0	3	0	MIN 2016	
THOMAS, Robert	1	Ö	2	2	Ĕ	Ö	STL 2022	
Goaltender	GP	W	L			AA SV		Team(s)
BINNINGTON, Jordan	1	1	0		0 4	.00 .87	9 0	STL 2022
Head Coach MONTGOMERY, Jim	GC 1	W 1	L 0	T 	OT 0	P% 1.000	Team(s) BOS 2023	1
			U		U	1.000	200 2020	•

* * * * *

ROOTS OF A RIVALRY

- * The Blackhawks and Blues, franchises separated by roughly 300 miles, have shared the same division for all but one season since 1970-71 (West: 1970-71 1973-74; Smythe: 1974-75 1980-81; Norris: 1981-82 1992-93; Central: 1993-94 2019-20 and 2021-22 Present). The lone exception was 2020-21, when the League briefly reorganized its divisional structure due to the COVID-19 pandemic. St. Louis (2019-20, 2014-15 and 2011-12) and Chicago (2016-17, 2012-13 and 2009-10) accounted for six division crowns from 2009-10 to 2019-20.
- * The Blues have earned 141 regular-season victories against the Blackhawks (155-130-46 in 331 GP), the franchise's second-most against a single opponent behind only their total against the Stars/North Stars (144). Chicago's 155 regular-season wins against St. Louis are the franchise's most against a non-Original Six team a total that includes an 11-0-3 mark through its first 14 home games against the club from Nov. 12, 1967 March 26, 1972 before St. Louis earned its first road win in the Windy City on Oct. 15, 1972.
- * The Blues and Blackhawks have competed in 12 series in the Stanley Cup Playoffs (CHI: 8-4) the second-most by any pair of franchises *excluding Original Six matchups* behind the Blues and Stars/North Stars (14; STL: 8-6). Chicago's eight postseason series wins against St. Louis are its second-most against a single franchise behind Detroit (9-7 in 16 series).
- * A combination of 85 players and goaltenders have appeared in an NHL game for both the Blackhawks and Blues, including **Troy Brouwer**. Brouwer, who skated for Chicago from 2006-07 to 2010-11 and helped them win a Stanley Cup in 2010, switched sides for the first time in 2015-16 and did so just in time for a matchup between the two teams in the First Round of the 2016 Stanley Cup Playoffs a series that featured 91.3% of total playing time either tied or within a goal (412:48 of 452:11), the Blackhawks rally from a 3-1 series deficit to force Game 7 and Brouwer score the gamewinner in the seventh-and-deciding contest.
- * A sibling rivalry also has played a part in defining the history between the two franchises after six of the Sutter brothers played for either the Blues or Blackhawks, with **Rich** the only one to suit up for both (STL: 250 GP; CHI: 98 GP). **Brian** (STL) and **Duane** (CHI) went head-to-head during the 1988 Division Semifinals; Brian (STL) and **Darryl** (CHI) met in the postseason three times (1980 PRLM, 1982 DF and 1983 DSF); Duane (CHI) and Rich (STL) faced off in the 1990 Division Finals; Rich (STL) and **Brent** (CHI) clashed in the 1993 Division Semifinals.
- * Brett Hull (494-379—873 in 713 GP), who spent 1987-88 through 1997-98 with the Blues, and Jeremy Roenick (345-448—793 in 727 GP), who spent 1988-89 through 1995-96 with the Blackhawks, were key components for their respective franchises and were the two highest-scoring American players of the 1990s with the former also leading all players in goals during that span.
- * Roenick was selected by Chicago with the No. 8 pick in the 1988 NHL Draft and made an immediate impact on the rivalry during the 1989 Stanley Cup Playoffs. Following a regular season in which he produced 9-9—18 in 20 contests, the 19-year-old scored his first career postseason goal in Game 5 of the 1989 Division Finals against the Blues a tally that stood as the game-winner and series-clinching goal.



#NHLSTATS FROM NHL EDGE

- * **Philip Broberg** (STL) owns the sixth-fastest maximum skating speed by a defenseman this season after he produced a 23.48 mph burst on Dec. 14.
- * **Colton Parayko** (STL) has recorded three bursts of 22 mph or faster in 2024-25 three shy of the most among defensemen behind **Luke Hughes** (6). Parayko's 78 bursts of 20 mph or faster also are the most among all blueliners and five more than the next-closest (**Cale Makar**: 73 w/ COL).
- * Ryan Suter skated 4.68 miles during St. Louis' contest on Nov. 14 tied for the fifth-highest among all skaters in a single game this season. His total is equivalent to rounding an MLB basepath approximately 69 times three more than Chicago Cubs icon **Sammy Sosa** did during the 1998 season when he hit 35 of his single-season, franchise-record 66 home runs at Wrigley Field.
- * Chicago's **Alex Vlasic** is one of five players with a 100-mph shot in 2024-25 (101.92 mph on Nov. 19). Only three players have produced a harder shot this season: **Tage Thompson** (104.69 mph on Oct. 26), **Michael Kesselring** (103.77 mph on Oct. 24) and **Colin Miller** (103.08 mph on Nov. 19). In comparison, the hardest-hit ball by a St. Louis Cardinals or Chicago Cubs player last season belongs to Chicago's **Seiya Suzuki** (115.5 mph on Sept. 24), just slightly harder than St. Louis' **Willson Contreras** (115.3 mph on July 22).
- * **Jordan Binnington** has recorded 146 saves in the high-danger zone this season, the sixth-highest among all goaltenders behind **Juuse Saros** (172), **Igor Shesterkin** (163), **Connor Hellebuyck** (157), **Sam Montembeault** (153) and **Lukas Dostal** (149).

THE COUNTDOWN TO NYE STARTS NOW

#NHLStats is starting the New Year's Eve countdown a little early, so here are 10 things you need to know about the Discover NHL Winter Classic at Wrigley Field in Chicago:

- #10 The total attendance of outdoor NHL games entering the Discover NHL Winter Classic sits at 2,104,384.
- #9 A total of 14 outdoor NHL games have been played in baseball parks (including the Discover NHL Winter Classic). Wrigley Field (also 2009 WC) will join Yankee Stadium (both 2014 SS) and Fenway Park (2010 WC and 2023 WC) as the third park to host an NHL game twice.
- #8 The Discover NHL Winter Classic will be the 42nd outdoor game in League history. No. 42 was retired across MLB in 1997 in honor of **Jackie Robinson** the first number to be retired across the league. In the NHL, **Wayne Gretzky**'s No. 99 is the only number retired across the League; Gretzky will be part of the NHL on TNT's broadcast of the New Year's Eve game.
- #7 **Keegan Kolesar** (VGK), who skated in the last Winter Classic, connects the NHL to MLB's St. Louis Cardinals through his father, **Charles Peterson**, who was a first-round selection of the Pittsburgh Pirates in the 1993 MLB Draft, played 14 years of professional baseball and scouted for the Cardinals from 2012 until he passed away in 2020.
- #6 **Teuvo Teravainen** played in two outdoor games during his time with Jokerit in SM-liiga. In 2012, at the age of 17, Teravainen scored in the 2012 Talviklassikko, which translates to "a Winter Classic," to help ignite his team's multi-goal comeback. Chicago's first-round selection in 2012 then made his second outdoor appearance with Jokerit during the 2014 Talviklassikko while sporting the gold helmet as the team's top scorer.

- #5 The Discover NHL Winter Classic will be the first outdoor game between two teams that made an in-season coaching change.
- #4 Home teams are 21-16-4 in the League's 41 outdoor games to date, including a 16-4-2 record in the last 22 such contests. Road teams are 20-17-4 overall.
- #3 Teams that score first are 24-12-5 in the NHL's 41 outdoor games, including a 19-6-3 record in the last 28 such contests.
- #2 Eight of the NHL's 41 outdoor games have required overtime, with six decided in the 5-minute extra session and two determined in a shootout.
- #1 Twenty of the League's 41 outdoor games have featured a comeback win (48.8%), including nine of the last 16.

LIST OF OUTDOOR NHL GAMES

Discover NHL Winter Classic Participants in Red/Italics

Date	Location	Venue	Final Score					GWG	Time	Attend.	Temp.
March 1, 2025 [†]	Columbus, Ohio	Ohio Stadium	Detroit		at	Columbus					
Dec. 31, 2024*	Chicago, III.	Wrigley Field	St. Louis		at	Chicago					
Feb. 18, 2024 [†]	East Rutherford, N.J.	MetLife Stadium	NY Rangers	6	at	NY Islanders	5	A. Panarin	0:10 (OT)	79,690	41°F/5°C
Feb. 17, 2024 [†]	East Rutherford, N.J.	MetLife Stadium	Philadelphia	3	at	New Jersey	6	N. Bastian	17:48 (2nd)	70,328	31°F/-1°C
Jan. 1, 2024*	Seattle, Wash.	T-Mobile Park	Vegas	0	at	Seattle	3	E. Tolvanen	4:50 (1st)	47,313	46°F/8°C
Oct. 29, 2023^	Edmonton, Alta.	Commonwealth Stadium	Calgary	2	at	Edmonton	5	E. Bouchard	16:06 (1st)	55,411	37°F/3°C
Feb. 18, 2023 [†]	Raleigh, N.C.	Carter-Finley Stadium	Washington	1	at	Carolina	4	P. Stastny	5:47 (2nd)	56,961	44°F/6°C
Jan. 2, 2023*	Boston, Mass.	Fenway Park	Pittsburgh	1	at	Boston	2	J. DeBrusk	17:36 (3rd)	39,243	51°F/11°C
March 13, 2022^	Hamilton, Ont.	Tim Hortons Field	Toronto	2	at	Buffalo	5	V. Hinostroza	5:16 (3rd)	26,119	29°F/-2°C
Feb. 26, 2022 [†]	Nashville, Tenn.	Nissan Stadium	Tampa Bay	3	at	Nashville	2	S. Stamkos	11:31 (3rd)	68,619	40°F/4°C
Jan. 1, 2022*	Minneapolis, Minn.	Target Field	St. Louis	6	at	Minnesota	4	J. Kyrou	17:58 (2nd)	38,619	-6°F/-21°C
Feb. 21, 2021§	Stateline, Nev.	Edgewood Tahoe Resort	Philadelphia	3	at	Boston	7	C. Coyle	16:14 (2nd)		42°F/6°C
Feb. 20, 2021§	Stateline, Nev.	Edgewood Tahoe Resort	Vegas	2	at	Colorado	3	D. Toews	13:11 (3rd)		34°F/1°C
Feb. 15, 2020 [†]	Colorado Springs, Colo.	Falcon Stadium	Los Angeles	3	at	Colorado	1	T. Toffoli	19:05 (3rd)	43,574	33°F/1°C
Jan. 1, 2020*	Dallas, Texas	Cotton Bowl Stadium	Nashville	2	at	Dallas	4	A. Radulov	5:06 (3rd)	85,630	55°F/13°C
Oct. 26, 2019^	Regina, Sask.	Mosaic Stadium	Calgary	1	at	Winnipeg	2	B. Little	3:04 (OT)	33,518	27°F/-3°C
Feb. 23, 2019 [†]	Philadelphia, Pa.	Lincoln Financial Field	Pittsburgh	3	at	Philadelphia	4	C. Giroux	1:59 (OT)	69,620	41°F/5°C
Jan. 1, 2019*	South Bend, Ind.	Notre Dame Stadium	Boston	4	at	Chicago	2	S. Kuraly	10:20 (3rd)	76,126	36°F/2°C
March 3, 2018 [†]	Annapolis, Md.	Navy-Marine Corps Stadium	Toronto	2	at	Washington	5	N. Backstrom	16:20 (1st)	29,516	42°F/6°C
Jan. 1, 2018*	New York, N.Y.	Citi Field	NY Rangers	3	at	Buffalo	2	J. Miller	2:43 (OT)	41,821	21°F/-6°C
Dec. 16, 2017∞	Ottawa, Ont.	Lansdowne Park	Montreal	0	at	Ottawa	3	J. Pageau	14:55 (2nd)	33,959	13°F/-11°C
Feb. 25, 2017 [†]	Pittsburgh, Pa.	Heinz Field	Philadelphia	2	at	Pittsburgh	4	M. Cullen	1:50 (3rd)	67,318	36°F/2°C
Jan. 2, 2017*	St. Louis, Mo.	Busch Stadium	Chicago	1	at	St. Louis	4	V. Tarasenko	12:05 (3rd)	46,556	46°F/8°C
Jan. 1, 2017°	Toronto, Ont.	Exhibition Stadium	Detroit	4	at	Toronto	5	A. Matthews	3:40 (OT)	40,148	37°F/3°C
Oct. 23, 2016 [^]	Winnipeg, Man.	Investors Group Field	Edmonton	3	at	Winnipeg	0	M. Letestu	9:24 (2nd)	33,240	50°F/10°C
Feb. 27, 2016 [†]	Denver, Colo.	Coors Field	Detroit	5	at	Colorado	3	B. Richards	19:00 (3rd)	50,095	65°F/18°C
Feb. 21, 2016 [†]	Minneapolis, Minn.	TCF Bank Stadium	Chicago	1	at	Minnesota	6	T. Vanek	7:10 (1st)	50,426	35°F/2°C
Jan. 1, 2016*	Foxborough, Mass.	Gillette Stadium	Montreal	5	at	Boston	1	P. Byron	2:00 (2nd)	67,246	41°F/5°C
Feb. 21, 2015 [†]	Santa Clara, Calif.	Levi's Stadium	Los Angeles	2	at	San Jose	1	M. Gaborik	4:04 (3rd)	70,205	57°F/14°C
Jan. 1, 2015*	Washington, D.C.	Nationals Park	Chicago	2	at	Washington	3	T. Brouwer	19:47 (3rd)	42,832	43°F/6°C
March 2, 2014 [^]	Vancouver, B.C.	BC Place	Ottawa	4	at	Vancouver	2	C. Ceci	10:11 (2nd)	54,194	37°F/3°C
March 1, 2014 [†]	Chicago, III.	Soldier Field	Pittsburgh	1	at	Chicago	5	J. Toews	10:47 (2nd)	62,921	17ºF/-8ºC
Jan. 29, 2014 [†]	New York, N.Y.	Yankee Stadium	NY Rangers	2	at	NY Islanders	1	D. Carcillo	4:36 (3rd)	50,027	22°F/-6°C
Jan. 26, 2014 [†]	New York, N.Y.	Yankee Stadium	NY Rangers	7	at	New Jersey	3	M. Zuccarello	12:44 (2nd)	50,105	25°F/-4°C
Jan. 25, 2014 [†]	Los Angeles, Calif.	Dodger Stadium	Anaheim	3	at	Los Angeles	0	C. Perry	2:45 (1st)	54,099	62°F/17°C
Jan. 1, 2014*	Ann Arbor, Mich.	Michigan Stadium	Toronto	3	at	Detroit	2	T. Bozak	SO	105,491	13ºF/-11ºC
Jan. 2, 2012*	Philadelphia, Pa.	Citizens Bank Park	NY Rangers	3	at	Philadelphia	2	B. Richards	5:21 (3rd)	46,967	41°F/5°C
Feb. 20, 2011 [^]	Calgary, Alta.	McMahon Stadium	Montreal	0	at	Calgary	4	R. Bourque	8:09 (1st)	41,022	18ºF/-8ºC
Jan. 1, 2011*	Pittsburgh, Pa.	Heinz Field	Washington	3	at	Pittsburgh	1	E. Fehr	14:45 (2nd)	68,111	50°F/10°C
Jan. 1, 2010*	Boston, Mass.	Fenway Park	Philadelphia	1	at	Boston	2	M. Sturm	1:57 (OT)	38,112	35°F/2°C
Jan. 1, 2009*	Chicago, III.	Wrigley Field	Detroit	6	at	Chicago	4	B. Rafalski	3:07 (3rd)	40,818	32°F/0°C
Jan. 1, 2008*	Orchard Park, N.Y.	Ralph Wilson Stadium	Pittsburgh	2	at	Buffalo	1	S. Crosby	SO	71,217	33°F/1°C
Nov. 22, 2003^	Edmonton, Alta.	Commonwealth Stadium	Montreal	4	at	Edmonton	3	R. Zednik	14:18 (3rd)	57,167	0°F/-18°C

RESULTS, WEATHER AND ATTENDANCE FOR OUTDOOR NHL GAMES

2024 Navy Federal Credit Union NHL Stadium Series

Feb. 18, 2024

MetLife Stadium, East Rutherford, N.J.

New York Rangers 6 at New York Islanders 5 (OT)

Weather at Puck Drop: 41°F/5°C, sunny

Attendance: 79,690

2024 Navy Federal Credit Union NHL Stadium Series

Feb. 17, 2024

MetLife Stadium, East Rutherford, N.J.
Philadelphia Flyers 3 at New Jersey Devils 6
Weather at Puck Drop: 31°F/-1°C, mostly clear

Attendance: 70,328

2024 Discover NHL Winter Classic

Jan. 1, 2024

T-Mobile Park, Seattle, Wash.

Vegas Golden Knights 0 at Seattle Kraken 3

Weather at Puck Drop: 46°F/8°C, cloudy w/ breaks of sun

Attendance: 47,313

2023 Tim Hortons NHL Heritage Classic

Oct. 29, 2023

Commonwealth Stadium, Edmonton, Alta. Calgary Flames 2 at Edmonton Oilers 5 Weather at Puck Drop: 37°F/3°C, clear

Attendance: 55,411

2023 Navy Federal Credit Union NHL Stadium Series

Feb. 18, 2023

Carter-Finley Stadium, Raleigh, N.C.

Washington Capitals 1 at Carolina Hurricanes 4

Weather at Puck Drop: 44°F/6°C, clear

Attendance: 56,961

2023 Discover NHL Winter Classic

Jan. 2, 2023

Fenway Park, Boston, Mass.

Pittsburgh Penguins 1 at Boston Bruins 2

Weather at Puck Drop: 51°F/11°C, mostly cloudy

Attendance: 39.243

2022 Tim Hortons NHL Heritage Classic

March 13, 2022

Tim Hortons Field, Hamilton, Ont.

Toronto Maple Leafs 2 at Buffalo Sabres 5

Weather at Puck Drop: 29°F/-2°C, snow, windy

Attendance: 26,119

2022 Navy Federal Credit Union NHL Stadium Series

Feb. 26, 2022

Nissan Stadium, Nashville, Tenn.

Tampa Bay Lightning 3 at Nashville Predators 2 Weather at Puck Drop: 40°F/4°C, partly cloudy

Attendance: 68,619

2022 Discover NHL Winter Classic

Jan. 1, 2022

Target Field, Minneapolis, Minn.

St. Louis Blues 6 at Minnesota Wild 4

Weather at Puck Drop: -6°F/-21°C, frigid, intermittent clouds

Attendance: 38,619

NHL Outdoors at Lake Tahoe

Feb. 21, 2021

Edgewood Tahoe Resort, Stateline, Nev. Philadelphia Flyers 3 at Boston Bruins 7 Weather at Puck Drop: 42°F/6°C, sunny

Attendance: No fans permitted due to COVID-19 pandemic

NHL Outdoors at Lake Tahoe

Feb. 20, 2021

Edgewood Tahoe Resort, Stateline, Nev.

Vegas Golden Knights 2 at Colorado Avalanche 3

Weather at Puck Drop: 34°F/1°C, sunny

Attendance: No fans permitted due to COVID-19 pandemic

2020 Navy Federal Credit Union NHL Stadium Series

Feb. 15, 2020

Falcon Stadium, Colorado Springs, Colo. Los Angeles Kings 3 at Colorado Avalanche 1 Weather at Puck Drop: 33°F/1°C, breezy

Attendance: 43,574

2020 Bridgestone NHL Winter Classic

Jan. 1, 2020

Cotton Bowl Stadium, Dallas, Texas Nashville Predators 2 at Dallas Stars 4 Weather at Puck Drop: 55°F/13°C, overcast

Attendance: 85,630

2019 Tim Hortons NHL Heritage Classic

Oct. 26, 2019

Mosaic Stadium, Regina, Sask.

Calgary Flames 1 at Winnipeg Jets 2 (OT)

Weather at Puck Drop: 27°F/-3°C, flurries

Attendance: 33,518

2019 Coors Light NHL Stadium Series

Feb. 23, 2019

Lincoln Financial Field, Philadelphia, Pa.

Pittsburgh Penguins 3 at Philadelphia Flyers 4 (OT)

Weather at Puck Drop: 41°F/5°C, drizzle

Attendance: 69.620

2019 Bridgestone NHL Winter Classic

Jan. 1, 2019

Notre Dame Stadium, South Bend, Ind. Boston Bruins 4 at Chicago Blackhawks 2 Weather at Puck Drop: 36°F/2°C, cloudy

Attendance: 76,126

2018 Coors Light NHL Stadium Series

March 3, 2018

Navy-Marine Corps Memorial Stadium, Annapolis, Md. Toronto Maple Leafs 2 at Washington Capitals 5 Weather at Puck Drop: 42°F/6°C, windy

Attendance: 29,516

2018 Bridgestone NHL Winter Classic

Jan. 1, 2018

Citi Field, New York, N.Y.

New York Rangers 3 at Buffalo Sabres 2 (OT) Weather at Puck Drop: 21°F/-6°C, sunny, windy

Attendance: 41,821

2017 Scotiabank NHL100 Classic

Dec. 16, 2017

Lansdowne Park, Ottawa, Ont.

Montreal Canadiens 0 at Ottawa Senators 3 Weather at Puck Drop: 13°F/-11°C, windy

Attendance: 33,959

2017 Coors Light NHL Stadium Series

Feb. 25, 2017

Heinz Field, Pittsburgh, Pa.

Philadelphia Flyers 2 at Pittsburgh Penguins 4

Weather at Puck Drop: 36°F/2°C, windy

Attendance: 67,318

2017 Bridgestone NHL Winter Classic

Jan. 2, 2017

Busch Stadium, St. Louis, Mo.

Chicago Blackhawks 1 at St. Louis Blues 4 Weather at Puck Drop: 46°F/8°C, mist

Attendance: 46,556

2017 Scotiabank NHL Centennial Classic

Jan. 1, 2017

Exhibition Stadium, Toronto, Ont.

Detroit Red Wings 4 at Toronto Maple Leafs 5 (OT)

Weather at Puck Drop: 37°F/3°C, sunny

Attendance: 40.148

2016 Tim Hortons NHL Heritage Classic

Oct. 23, 2016

Investors Group Field, Winnipeg, Man. Edmonton Oilers 3 at Winnipeg Jets 0

Weather at Puck Drop: 50°F/10°C, sunny

Attendance: 33,240

2016 Coors Light NHL Stadium Series

Feb. 27, 2016

Coors Field, Denver, Colo.

Detroit Red Wings 5 at Colorado Avalanche 3

Weather at Puck Drop: 65°F/18°C, clear

Attendance: 50,095

2016 Coors Light NHL Stadium Series

Feb. 21, 2016

TCF Bank Stadium, Minneapolis, Minn. Chicago Blackhawks 1 at Minnesota Wild 6 Weather at Puck Drop: 35°F/2°C, cloudy

Attendance: 50,426

2016 Bridgestone NHL Winter Classic

Jan. 1. 2016

Gillette Stadium, Foxborough, Mass. Montreal Canadiens 5 at Boston Bruins 1

Weather at Puck Drop: 41°F/5°C, cloudy, light winds

Attendance: 67,246

2015 Coors Light NHL Stadium Series

Feb. 21, 2015

Levi's Stadium, Santa Clara, Calif.

Los Angeles Kings 2 at San Jose Sharks 1 Weather at Puck Drop: 57°F/14°C, fair

Attendance: 70.205

2015 Bridgestone NHL Winter Classic

Jan. 1, 2015

Nationals Park, Washington, D.C.

Chicago Blackhawks 2 at Washington Capitals 3

Weather at Puck Drop: 43°F/6°C, sunny

Attendance: 42,832

2014 Tim Hortons NHL Heritage Classic

March 2, 2014

BC Place, Vancouver, B.C.

Ottawa Senators 4 at Vancouver Canucks 2

Weather at Puck Drop: 37°F/3°C*

Attendance: 54,194

* Venue's roof was closed due to rain

2014 Coors Light NHL Stadium Series

March 1, 2014

Soldier Field, Chicago, III.

Pittsburgh Penguins 1 at Chicago Blackhawks 5

Weather at Puck Drop: 17°F/-8°C, snow, swirling wind

Attendance: 62.921

2014 Coors Light NHL Stadium Series

Jan. 29, 2014

Yankee Stadium, New York, N.Y.

New York Rangers 2 at New York Islanders 1

Weather at Puck Drop: 22°F/-6°C, clear

Attendance: 50,027

2014 Coors Light NHL Stadium Series

Jan. 26, 2014

Yankee Stadium, New York, N.Y.

New York Rangers 7 at New Jersey Devils 3 Weather at Puck Drop: 25°F/-4°C, partly cloudy

Attendance: 50,105

2014 Coors Light NHL Stadium Series

Jan. 25, 2014

Dodger Stadium, Los Angeles, Calif. Anaheim Ducks 3 at Los Angeles Kings 0 Weather at Puck Drop: 62°F/17°C, clear

Attendance: 54,099

2014 Bridgestone NHL Winter Classic

Jan. 1. 2014

Michigan Stadium, Ann Arbor, Mich. Toronto Maple Leafs 3 at Detroit Red Wings 2 (SO) Weather at Puck Drop: 13°F/-11°C, snow, swirling wind

Attendance: 105,491

2012 Bridgestone NHL Winter Classic

Jan. 2, 2012

Citizens Bank Park, Philadelphia, Pa. New York Rangers 3 at Philadelphia Flyers 2 Weather at Puck Drop: 41°F/5°C, partly cloudy

Attendance: 46.967

2011 Tim Hortons NHL Heritage Classic

Feb. 20, 2011

McMahon Stadium, Calgary, Alta.

Montreal Canadiens 0 at Calgary Flames 4 Weather at Puck Drop: 18°F/-8°C, clear, wind

Attendance: 41,022

2011 Bridgestone NHL Winter Classic

Jan. 1, 2011

Heinz Field, Pittsburgh, Pa.

Washington Capitals 3 at Pittsburgh Penguins 1 Weather at Puck Drop: 50°F/10°C, overcast, light rain

Attendance: 68,111

2010 Bridgestone NHL Winter Classic

Jan. 1, 2010

Fenway Park, Boston, Mass.

Philadelphia Flyers 1 at Boston Bruins 2 (OT) Weather at Puck Drop: 35°F/2°C, overcast

Attendance: 38.112

2009 Bridgestone NHL Winter Classic

Jan. 1, 2009

Wrigley Field, Chicago, III.

Detroit Red Wings 6 at Chicago Blackhawks 4

Weather at Puck Drop: 32°F/0°C, overcast, swirling wind

Attendance: 40,818

2008 AMP Energy NHL Winter Classic

Jan. 1, 2008

Ralph Wilson Stadium, Orchard Park, N.Y.
Pittsburgh Penguins 2 at Buffalo Sabres 1 (SO)

Weather at Puck Drop: 33°F/1°C, flurries

Attendance: 71,217

2003 Molson Canadian NHL Heritage Classic

Nov. 22, 2003

Commonwealth Stadium, Edmonton, Alta.

Montreal Canadiens 4 at Edmonton Oilers 3

Weather at Puck Drop: 0°F/-18°C, clear, severe wind chill

Attendance: 57,167

OUTDOOR NHL GAME ATTENDANCE BREAKDOWN

Total Attendance by Game Type

Centennial Classic (1): 40,148 Heritage Classic (7): 300,671 NHL100 Classic (1): 33,959 Outdoors at Lake Tahoe (2): ---Stadium Series (15): 873,504 Winter Classic (15): 856,102 Overall (41): 2,104,384

Average Attendance by Game Type

Centennial Classic (1): 40,148 Heritage Classic (7): 42,953 NHL100 Classic (1): 33,959 Outdoors at Lake Tahoe (2): ---Stadium Series (15): 58,234 Winter Classic (15): 57,073 Overall (41): 53,959*

* Does not include Outdoors at Lake Tahoe (no fans permitted due to COVID-19 pandemic)

* * * * * *

ATTENDANCE BY GAME TYPE

Date	Outdoor Game	Host City	Host Venue	ttendance
Jan. 1, 2017	Centennial Classic	Toronto, Ont.	Exhibition Stadium	40,148
Nov. 22, 2003	Heritage Classic	Edmonton, Alta.	Commonwealth Stadium	57,167
Feb. 20, 2011	Heritage Classic	Calgary, Alta.	McMahon Stadium	41,022
March 2, 2014	Heritage Classic	Vancouver, B.C.	BC Place	54,194
Oct. 23, 2016	Heritage Classic	Winnipeg, Man.	Investors Group Field	33,240
Oct. 26, 2019	Heritage Classic	Regina, Sask.	Mosaic Stadium	33,518
March 13, 2022	Heritage Classic	Hamilton, Ont.	Tim Hortons Field	26,119
Oct. 29, 2023	Heritage Classic	Edmonton, Alta.	Commonwealth Stadium	<u>55,411</u>
Dec. 16, 2017	NHL100 Classic	Ottawa, Ont.	Lansdowne Park	33,959
Feb. 20, 2021	Outdoors at Lake Tahoe	Stateline, Nev.	Edgewood Tahoe Resort	
Feb. 21, 2021	Outdoors at Lake Tahoe	Stateline, Nev.	Edgewood Tahoe Resort	
Jan. 25, 2014	Stadium Series	Los Angeles, Calif.	Dodger Stadium	54,099
Jan. 26, 2014	Stadium Series	New York, N.Y.	Yankee Stadium	50,105
Jan. 29, 2014	Stadium Series	New York, N.Y.	Yankee Stadium	50,027
March 1, 2014	Stadium Series	Chicago, III.	Soldier Field	62,921
Feb. 21, 2015	Stadium Series	Santa Clara, Calif.	Levi's Stadium	70,205
Feb. 21, 2016	Stadium Series	Minneapolis, Minn.	TCF Bank Stadium	50,426
Feb. 27, 2016	Stadium Series	Denver, Colo.	Coors Field	50,095
Feb. 25, 2017	Stadium Series	Pittsburgh, Pa.	Heinz Field	67,318
March 3, 2018	Stadium Series	Annapolis, Md.	Navy-Marine Corps Memorial Stadiur	n 29,516
Feb. 23, 2019	Stadium Series	Philadelphia, Pa.	Lincoln Financial Field	69,620
Feb. 15, 2020	Stadium Series	Colorado Springs, Colo.	Falcon Stadium	43,574
Feb. 26, 2022	Stadium Series	Nashville, Tenn.	Nissan Stadium	68,619
Feb. 18, 2023	Stadium Series	Raleigh, N.C.	Carter-Finley Stadium	56,961
Feb. 17, 2024	Stadium Series	East Rutherford, N.J.	MetLife Stadium	70,328
Feb. 18, 2024	Stadium Series	East Rutherford, N.J.	MetLife Stadium	79,690
Jan. 1, 2008	Winter Classic	Orchard Park, N.Y.	Ralph Wilson Stadium	71,217
Jan. 1, 2009	Winter Classic	Chicago, III.	Wrigley Field	40,818
Jan. 1, 2010	Winter Classic	Boston, Mass.	Fenway Park	38,112
Jan. 1, 2011	Winter Classic	Pittsburgh, Pa.	Heinz Field	68,111
Jan. 2, 2012	Winter Classic	Philadelphia, Pa.	Citizens Bank Park	46,967
Jan. 1, 2014	Winter Classic	Ann Arbor, Mich.	Michigan Stadium	105,491
Jan. 1, 2015	Winter Classic	Washington, D.C.	Nationals Park	42,832
Jan. 1, 2016	Winter Classic	Foxborough, Mass.	Gillette Stadium	67,246
Jan. 2, 2017	Winter Classic	St. Louis, Mo.	Busch Stadium	46,556
Jan. 1, 2018	Winter Classic	New York, N.Y.	Citi Field	41,821
Jan. 1, 2019	Winter Classic	South Bend, Ind.	Notre Dame Stadium	76,126
Jan. 1, 2020	Winter Classic	Dallas, Texas	Cotton Bowl Stadium	85,630
Jan. 1, 2022	Winter Classic	Minneapolis, Minn.	Target Field	38,619
Jan. 2, 2023	Winter Classic	Boston, Mass.	Fenway Park	39,243
Jan. 1, 2024	Winter Classic	Seattle, Wash.	T-Mobile Park	47,313
Total				2,104,384

ATTENDANCE IN DESCENDING ORDER

Date	Outdoor Game	Host City	Host Venue	Attendance
Jan. 1, 2014	Winter Classic	Ann Arbor, Mich.	Michigan Stadium	105,491
Jan. 1, 2020	Winter Classic	Dallas, Texas	Cotton Bowl Stadium	85,630
Feb. 18, 2024	Stadium Series	East Rutherford, N.J.	MetLife Stadium	79,690
Jan. 1, 2019	Winter Classic	South Bend, Ind.	Notre Dame Stadium	76,126
Jan. 1, 2008	Winter Classic	Orchard Park, N.Y.	Ralph Wilson Stadium	71,217
Feb. 17, 2024	Stadium Series	East Rutherford, N.J.	MetLife Stadium	70,328
Feb. 21, 2015	Stadium Series	Santa Clara, Calif.	Levi's Stadium	70,205
Feb. 23, 2019	Stadium Series	Philadelphia, Pa.	Lincoln Financial Field	69,620
Feb. 26, 2022	Stadium Series	Nashville, Tenn.	Nissan Stadium	68,619
Jan. 1, 2011	Winter Classic	Pittsburgh, Pa.	Heinz Field	68,111
Feb. 25, 2017	Stadium Series	Pittsburgh, Pa.	Heinz Field	67,318
Jan. 1, 2016	Winter Classic	Foxborough, Mass.	Gillette Stadium	67,246
March 1, 2014	Stadium Series	Chicago, Ill.	Soldier Field	62,921
Nov. 22, 2003	Heritage Classic	Edmonton, Alta.	Commonwealth Stadium	57,167
Feb. 18, 2023	Stadium Series	Raleigh, N.C.	Carter-Finley Stadium	56,961
Oct. 29, 2023	Heritage Classic	Edmonton, Alta.	Commonwealth Stadium	55,411
March 2, 2014	Heritage Classic	Vancouver, B.C.	BC Place	54,194
Jan. 25, 2014	Stadium Series	Los Angeles, Calif.	Dodger Stadium	54,194
	Stadium Series		TCF Bank Stadium	50,426
Feb. 21, 2016	Stadium Series	Minneapolis, Minn. New York, N.Y.	Yankee Stadium	50,426
Jan. 26, 2014	Stadium Series	Denver, Colo.	Coors Field	50,105
Feb. 27, 2016		· ·		
Jan. 29, 2014	Stadium Series Winter Classic	New York, N.Y.	Yankee Stadium T-Mobile Park	50,027
Jan. 1, 2024		Seattle, Wash.		47,313
Jan. 2, 2012	Winter Classic	Philadelphia, Pa.	Citizens Bank Park	46,967
Jan. 2, 2017	Winter Classic	St. Louis, Mo.	Busch Stadium	46,556
Feb. 15, 2020	Stadium Series	Colorado Springs, Colo.	Falcon Stadium	43,574
Jan. 1, 2015	Winter Classic	Washington, D.C.	Nationals Park	42,832
Jan. 1, 2018	Winter Classic	New York, N.Y.	Citi Field	41,821
Feb. 20, 2011	Heritage Classic	Calgary, Alta.	McMahon Stadium	41,022
Jan. 1, 2009	Winter Classic	Chicago, III.	Wrigley Field	40,818
Jan. 1, 2017	Centennial Classic	Toronto, Ont.	Exhibition Stadium	40,148
Jan. 2, 2023	Winter Classic	Boston, Mass.	Fenway Park	39,243
Jan. 1, 2022	Winter Classic	Minneapolis, Minn.	Target Field	38,619
Jan. 1, 2010	Winter Classic	Boston, Mass.	Fenway Park	38,112
Dec. 16, 2017	NHL100 Classic	Ottawa, Ont.	Lansdowne Park	33,959
Oct. 26, 2019	Heritage Classic	Regina, Sask.	Mosaic Stadium	33,518
Oct. 23, 2016	Heritage Classic	Winnipeg, Man.	Investors Group Field	33,240
March 3, 2018	Stadium Series	Annapolis, Md.	Navy-Marine Corps Memorial Stadiu	
March 13, 2022	Heritage Classic	Hamilton, Ont.	Tim Hortons Field	26,119
Feb. 20, 2021	Outdoors at Lake Tahoe	Stateline, Nev.	Edgewood Tahoe Resort	
Feb. 21, 2021	Outdoors at Lake Tahoe	Stateline, Nev.	Edgewood Tahoe Resort	2 104 384

Total 2,104,384

HISTORY OF OUTDOOR NHL GAMES



2024 NAVY FEDERAL CREDIT UNION NHL STADIUM SERIES

MetLife Stadium – East Rutherford, N.J. Feb. 18, 2024 New York Rangers 6 at New York Islanders 5 (OT) Attendance: 79,690 Game Summary I Event Summary



The Rangers became the first NHL team to overcome a three-goal deficit to win an outdoor game, scoring twice in the final five minutes of regulation to even the contest before **Artemi Panarin**'s winner 10 seconds into overtime.

"I have to say it was electric and there's nothing I could compare it with," Panarin remarked as the Rangers improved to 5-0-0 in five outdoor games. "I had to hold back tears because it was that much of a spectacle. The fans gave it that electric feeling and that wave of emotion. It's something I'll never forget."

More than 150,000 fans attended the two tilts – within 24 hours – at MetLife Stadium as part of the 2024 Navy Federal Credit Union NHL Stadium Series to push the NHL's total attendance for its 41 outdoor games past 2 million.





2024 NAVY FEDERAL CREDIT UNION NHL STADIUM SERIES

MetLife Stadium – East Rutherford, N.J. Feb. 17, 2024 Philadelphia Flyers 3 at New Jersey Devils 6 Attendance: 70,328 Game Summary | Event Summary

Captain **Nico Hischier** collected 2-1—3 and rookie goaltender **Nico Daws** (45 SV) set a record for saves in an outdoor game to push the Devils past the Flyers in the first of two contests at MetLife Stadium as part of the 2024 Navy Federal Credit Union NHL Stadium Series.

"It was such a fun game," Hischier said. "I think after the game, after we knew we won, I just tried to soak it in as much as I could, because those are games you will never forget in your career. And I think, yeah, the win makes it even better."

Hischier scored the second-fastest goal from the start of an outdoor game (0:32), while Daws became the third rookie goaltender to win such a contest – following **Mike Condon** (2016 WC w/ MTL) and **Matt Murray** (2017 SS w/ PIT).



2024 DISCOVER NHL WINTER CLASSIC

T-Mobile Park – Seattle, Wash.
Jan. 1, 2024
Vegas Golden Knights 0 at Seattle Kraken 3
Attendance: 47,313
Game Summary I Event Summary



The 2024 Discover NHL Winter Classic featured the League's two newest franchises – the third-year Seattle Kraken and seventh-year Vegas Golden Knights – facing off in front of a sold-out crowd of 47,313 at T-Mobile Park, where the hometown Kraken emerged with a 3-0 victory behind a flawless 35-save performance from goaltender **Joey Daccord**.

"It was something I'll never forget, and probably one of the coolest days of my whole life," Daccord said. "Just to play on such an amazing stage, and the setup was so cool. I honestly felt like I was out on my buddy's backyard rink. Today was just a special day for everybody. For our team. For our city. It was an incredible day and I'm just so grateful to be a part of it."

* * * * * *





2023 TIM HORTONS NHL HERITAGE CLASSIC

Commonwealth Stadium – Edmonton, Alta. Oct. 29, 2023 Calgary Flames 2 at Edmonton Oilers 5 Attendance: 55,411

Game Summary I Event Summary

The NHL celebrated the 20th anniversary of its first regular-season outdoor game when the Edmonton Oilers and Calgary Flames faced off in the 2023 Tim Hortons NHL Heritage Classic at Edmonton's Commonwealth Stadium – the same venue that hosted the first such contest on Nov. 22, 2003 (a 4-3 win by the Montreal Canadiens over the Oilers).

Edmonton, powered by multiple points from **Evander Kane** (1-2—3), **Zach Hyman** (1-1—2) and **Leon DraisaitI** (0-2—2), scored three first-period goals en route to a 5-2 victory over Calgary.

"To everyone who set this up, what a great job," Draisaitl said afterward. "It was a very successful night. These nights don't happen every night. It was very special for all of us and for everyone to have family down to see it."



2023 NAVY FEDERAL CREDIT UNION NHL STADIUM SERIES

Carter-Finley Stadium – Raleigh, N.C. Feb. 18, 2023 Washington Capitals 1 at Carolina Hurricanes 4 Attendance: 56,961 Game Summary I Event Summary



After fans spent the day tailgating, barbecuing and celebrating the passionate Carolina hockey community on the grounds of Carter-Finley Stadium, the hometown Hurricanes erupted for four goals to send the sold-out crowd of 56,961 home happy with a victory in the franchise's first outdoor game.

Martin Necas (2-1—3) led a trio of Carolina forwards who recorded multiple points, along with **Jesperi Kotkaniemi** (1-1—2) and **Teuvo Teravainen** (1-1—2).

"It was something that all of us will never forget, and obviously when you do win it feels much better," Necas said. "Every second of it was time you enjoy. You try to focus on the game, but you still feel the fans and the energy. It was my first outdoor game and it was unbelievable."

* * * * * *





2023 DISCOVER NHL WINTER CLASSIC

Fenway Park – Boston, Mass. Jan. 2, 2023 Pittsburgh Penguins 1 at Boston Bruins 2 Attendance: 39,243 Game Summary I Event Summary

Jake DeBrusk scored twice in the third period, including the tiebreaking goal with 2:24 remaining in regulation, to help Boston rally for a win in front of a sold-out Fenway Park at the 2023 Discover NHL Winter Classic.

The Bruins became the first NHL team to stage multiple third-period comeback victories outdoors, following their similar rally at Fenway Park 13 years prior (2-1 OT W vs. PHI).

The 2023 Discover NHL Winter Classic, broadcast on TNT in the U.S., averaged 1.8 million viewers, making it the most-watched regular-season NHL game of all-time on cable.



2022 TIM HORTONS NHL HERITAGE CLASSIC

Tim Hortons Field – Hamilton, Ont.

March 13, 2022

Toronto Maple Leafs 2 at Buffalo Sabres 5

Attendance: 26,119

Game Summary I Event Summary



Playing in front of a sold-out crowd of 26,119 fans at Tim Hortons Field in Hamilton, Ont., the Sabres scored four unanswered goals to rally from a 2-1 deficit and defeat the Maple Leafs in the 2022 Tim Hortons Heritage Classic.

Vinnie Hinostroza registered 2-1—3, including the tying and decisive goals, to help Buffalo claim its first outdoor win in its third appearance. Teammate **Peyton Krebs** became the third rookie to score twice in an outdoor NHL game, following **Anthony Mantha** and **Auston Matthews** during the 2017 Centennial Classic.

"It was probably the most fun I've had playing hockey," Krebs said afterward.

* * * * * *





2022 NAVY FEDERAL CREDIT UNION NHL STADIUM SERIES

Nissan Stadium – Nashville, Tenn. Feb. 26, 2022 Tampa Bay Lightning 3 at Nashville Predators 2 Attendance: 68,619 Game Summary I Event Summary

Captain **Steven Stamkos** (1-2—3) factored on all three Lightning goals, included scoring the game-winner, to lift Tampa Bay to a victory in its outdoor NHL game debut – a 3-2 triumph over the Nashville Predators in the 2022 Navy Federal Credit Union NHL Stadium Series at Nissan Stadium.

"For a lot of us, this was our first experience in this atmosphere, and it kind of blew it out of the water," Stamkos said. "It was amazing."

A sellout crowd of 68,619 attended the game in Music City, which featured performances by nearly two dozen country music artists – headlined by **Miranda Lambert** and **Dierks Bentley**.



2022 DISCOVER NHL WINTER CLASSIC

Target Field – Minneapolis, Minn.
Jan. 1, 2022
St. Louis Blues 6 at Minnesota Wild 4
Attendance: 38,619
Game Summary I Event Summary



Jordan Kyrou (2-2—4) set outdoor NHL game records for points both in a period and a game to propel the Blues over the Wild in the 2022 Discover NHL Winter Classic, lifting St. Louis to a perfect 2-0-0 record in its two outdoor games (also 2017 WC).

"It was awesome. I thought the NHL did a fantastic job putting it on. The crowd, I was talking with [Jordan] Binnington about it after the game, especially that anthem, how it was to see that amount of people, fireworks and everything, the emotion of it," said Blues captain **Ryan O'Reilly**. "They definitely did a great job. It's so special to be around that, to be in a different setting. It was so much fun."

A sellout crowd 38,619 fans braved the conditions at Target Field, where the puck drop temperature of -6°F/-21°C marked the coldest outdoor game in League history.





NHL OUTDOORS AT LAKE TAHOE

Honda NHL Outdoors Sunday
Edgewood Tahoe Resort – Stateline, Nev.
Feb. 21, 2021
Philadelphia Flyers 3 at Boston Bruins 7
Game Summary

David Pastrnak scored in the opening minute in both the first and second period and completed the second hat trick in outdoor NHL game history in the final frame to power the Bruins past the Flyers in Honda NHL Outdoors Sunday.

"Oh, man, it was beautiful," Pastrnak said. "We enjoyed every second of it, as you could see . . . Overall, it's great fun and really enjoyable out here. Too bad we have to leave."

Boston (7) and Philadelphia (3) matched an outdoor NHL game record with 10 combined goals, while the Bruins tied the highest total by one team (also NYR in 2014 SS at NJD).

"Hats off to the NHL and everyone who made this happen," Boston defenseman **John Moore** said. "It was really special. It's a tough year without fans. You can't really say enough about this event. I've been fortunate to play in a couple of outdoor games, and this one really blows them all out of the water."



NHL OUTDOORS AT LAKE TAHOE

Bridgestone NHL Outdoors Saturday
Edgewood Tahoe Resort – Stateline, Nev.
Feb. 20, 2021
Vegas Golden Knights 2 at Colorado Avalanche 3
Game Summary I Event Summary



Nathan MacKinnon (1-2—3) matched the record for points in an outdoor NHL game to lift the Avalanche over the Golden Knights during Bridgestone NHL Outdoors Saturday – a contest that concluded more than 10 hours after opening puck drop because of a delay due to challenging ice conditions resulting from extreme sun.

The contest marked the first half of the NHL Outdoors at Lake Tahoe, a two-game series played along the south shore of North America's largest alpine lake – without spectators due to the COVID-19 pandemic.

The rink for the weekend, located on the lakefront 18th fairway of the golf course at the Edgewood Tahoe Resort, marked the first outdoor NHL games played atop a golf course, after the previous 30 were hosted by football venues (19 GP), baseball parks (10 GP) and a soccer stadium (1 GP).

* * * * * *





2020 NAVY FEDERAL CREDIT UNION NHL STADIUM SERIES

Falcon Stadium – Colorado Springs, Colo. Feb. 15, 2020 Los Angeles Kings 3 at Colorado Avalanche 1 Attendance: 43,574 Game Summary I Event Summary

Tyler Toffoli scored the first hat trick in NHL outdoor game history, including the tiebreaking goal at 19:05 of the third period, to power the Kings past the Avalanche in the 2020 Navy Federal Credit Union NHL Stadium Series in front of a sellout crowd of 43,574 at the U.S. Air Force Academy's Falcon Stadium.

Toffoli's tiebreaking goal marked the third last-minute, game-winning tally in NHL outdoor game history, following those by Washington's **Troy Brouwer** (2015 WC vs. CHI, 19:47) and Detroit's **Brad Richards** (2016 SS at COL, 19:00).



2020 BRIDGESTONE NHL WINTER CLASSIC

Cotton Bowl Stadium – Dallas, Texas Jan. 1, 2020 Nashville Predators 2 at Dallas Stars 4 Attendance: 85,630 Game Summary I Event Summary



The Stars rallied from a 2-0 first-period deficit with a Texas-sized comeback, scoring four consecutive goals to win their outdoor NHL game debut over the Predators at the 2020 Bridgestone NHL Winter Classic. The 85,630 fans who filled the Cotton Bowl in bright green and gold marked the second-highest attended game in NHL history, behind only the 2014 Bridgestone NHL Winter Classic between the Red Wings and Maple Leafs at Michigan Stadium (105,491).

Trailing 2-1 entering the third period, Dallas got power-play goals from **Mattias Janmark** and **Alexander Radulov** in the first 5:06 to take a lead it would not relinquish.

"From a fan's perspective, that was great hockey," said Stars interim head coach **Rick Bowness**. "If I was out there watching that game and I was watching us on television, that was an awesome game. The whole thing was awesome."

* * * * *





2019 TIM HORTONS NHL HERITAGE CLASSIC

Mosaic Stadium – Regina, Sask. Oct. 26, 2019 Calgary Flames 1 at Winnipeg Jets 2 (OT) Attendance: 33,518

Game Summary I Event Summary

Josh Morrissey tied the game with 4:11 remaining in regulation and **Bryan Little** scored at 3:04 of overtime to lift the Jets to a comeback victory over the Flames in the 2019 Tim Hortons NHL Heritage Classic, held at Mosaic Stadium in Regina, Sask.

"On a lot of levels, it was really exciting to come back," said Morrissey, who grew up in Calgary and played the majority of his junior career in Prince Albert, Sask. "I guess when I turned pro and made the NHL I didn't anticipate necessarily we'd get a chance to play back here in Saskatchewan, so I really tried to soak it in and thought a lot about my grandparents, who passed away before I made the NHL and they would have had a chance to watch me, so to come back here where they lived their whole lives was pretty special."

A sellout crowd of 33,518 attended the NHL's first-ever regular-season game in Regina as well as its first in Saskatchewan in 25 years, marking the League's return to the province for the seventh time overall.



2019 COORS LIGHT NHL STADIUM SERIES

Lincoln Financial Field – Philadelphia, Pa. Feb. 23, 2019 Pittsburgh Penguins 3 at Philadelphia Flyers 4 (OT) Attendance: 69,620

Game Summary I Event Summary




Playing in his 800th NHL game (all w/ PHI), Flyers captain **Claude Giroux** scored the winning goal at 1:59 of overtime to give Philadelphia a 4-3 victory over Pittsburgh in front of the fifth-largest crowd in outdoor NHL game history.

"The experience was great," Giroux said. "I've got goosebumps right now. I've been in this building a few times to watch the [NFL's Philadelphia] Eagles, and to get a chance to play here is unbelievable."

Giroux's goal capped a dramatic late rally for the Flyers, who trailed the Penguins 3-1 late in the third period. **James van Riemsdyk**, playing in his record-tying sixth outdoor NHL game, scored at 16:56 of the final frame to close the gap to 3-2 before **Jakub Voracek** tied the game with 19.7 seconds remaining in regulation.

* * * * * *





2019 BRIDGESTONE NHL WINTER CLASSIC

Notre Dame Stadium – South Bend, Ind. Jan. 1, 2019 Boston Bruins 4 at Chicago Blackhawks 2 Attendance: 76,126

Game Summary I Event Summary

The then-second-largest crowd in NHL history (76,126) watched the Bruins defeat the Blackhawks in the 2019 Bridgestone NHL Winter Classic at historic Notre Dame Stadium, home of the Fighting Irish.

Dublin, Ohio, native **Sean Kuraly** scored the tiebreaking goal with 9:40 remaining in regulation to help Boston rally from a pair of one-goal deficits for its second win outdoors (also 2010 WC).

"As you can tell, it feels pretty good," Kuraly said of his winning goal. "I'm not very good at hiding my emotions out there and there's no reason to. You look up at the crowd and they just seem to keep going when you look up, and you look left and you look right."



2018 COORS LIGHT NHL STADIUM SERIES

Navy-Marine Corps Memorial Stadium – Annapolis, Md.
March 3, 2018
Toronto Maple Leafs 2 at Washington Capitals 5
Attendance: 29,516

Game Summary I Event Summary



Nicklas Backstrom, **John Carlson** and **Evgeny Kuznetsov** each registered 1-2—3 to lift the Capitals over the Maple Leafs in the 2018 Coors Light NHL Stadium Series at Navy-Marine Corps Memorial Stadium, the NHL's first outdoor game at a U.S. service academy.

"Every whistle you're looking around and really taking it all in," said Capitals forward and Everett, Wash., native **T.J. Oshie**. "For us to go out and be able to enjoy something like this is an experience of a lifetime for us and it's all possible because of what our military guys do for us."

* * * * * *





2018 BRIDGESTONE NHL WINTER CLASSIC

Citi Field – New York, N.Y.
Jan. 1, 2018

New York Rangers 3 at Buffalo Sabres 2 (OT)

Attendance: 41,821

Game Summary I Event Summary

The Sabres erased a 2-0 deficit, but **J.T. Miller** (1-1—2) scored at 2:43 of overtime to power the Rangers to a victory in the 2018 Bridgestone NHL Winter Classic at Citi Field. Miller recorded his fourth career overtime goal and second of the season.

"I kind of blacked out there [after scoring the overtime goal]," said Miller. "To get the win in front of 40,000 people is something you can only dream about."

The Rangers and Sabres played the fifth overtime game in the NHL's 24 outdoor contests – and second straight on New Year's Day.



2017 SCOTIABANK NHL100 CLASSIC

Lansdowne Park – Ottawa, Ont.
Dec. 16, 2017

Montreal Canadiens 0 at Ottawa Senators 3
Attendance: 33,959

Game Summary I Event Summary



Craig Anderson stopped all 28 shots he faced and Ottawa native **Jean-Gabriel Pageau** scored the winning goal at 14:55 of the second period and to lead the Senators past the Canadiens in a frigid 2017 Scotiabank NHL100 Classic – nearly 100 years to the day of the first games in League history (Dec. 19, 1917).

Senators captain **Erik Karlsson** logged 32:55, the highest time on ice figure ever recorded in an outdoor NHL game. He also set an outdoor game mark for most blocked shots (8) and earned an assist on Pageau's decisive tally.

* * * * * *





2017 COORS LIGHT NHL STADIUM SERIES

Heinz Field – Pittsburgh, Pa. Feb. 25, 2017 Philadelphia Flyers 2 at Pittsburgh Penguins 4 Attendance: 67,318 Game Summary I Event Summary

Appearing in just his 23rd NHL game and first against Pittsburgh's intrastate rival, rookie **Jake Guentzel** collected two assists – including the primary helper on **Sidney Crosby**'s game-opening goal – to earn 'First Star' honors and lead the Penguins past the Flyers in the 2017 Coors Light NHL Stadium Series.

"I gotta tell you, I don't know if I've had more fun playing hockey," said veteran teammate **Matt Cullen**, who scored the winning goal in his first outdoor NHL game appearance. "I was just kind of blown away by the atmosphere. It was pretty cool seeing how many people stuck around with low temperatures. Just the whole thing, it was one of those bucket list deals. I was really happy I got to be a part of it . . . This is what we all grew up doing. This is where we all fell in love with the game. It's just fun to be able to do this on such a big stage."



2017 BRIDGESTONE NHL WINTER CLASSIC

Busch Stadium – St. Louis, Mo. Jan. 2, 2017 Chicago Blackhawks 1 at St. Louis Blues 4 Attendance: 46,556 Game Summary I Event Summary



Vladimir Tarasenko scored a pair of third-period goals to break a 1-1 tie and lift the Blues to a victory in the 2017 Bridgestone NHL Winter Classic, their first appearance in an outdoor NHL game. St. Louis became the 23rd team to participate in such a contest.

One day after the Maple Leafs captured the 2017 Scotiabank NHL Centennial Classic, the Blues became just the seventh home team to win an outdoor NHL game (21 GP: 7-12-2).

* * * * * *





2017 SCOTIABANK NHL CENTENNIAL CLASSIC

Exhibition Stadium – Toronto, Ont.

Jan. 1, 2017

Detroit Red Wings 4 at Toronto Maple Leafs 5 (OT)

Attendance: 40,148

Game Summary I Event Summary

The Red Wings erased a 4-1 deficit in the third period – including the tying goal with 1.1 seconds remaining in regulation – but **Auston Matthews** (2-0—2) scored at 3:40 of overtime to power the Maple Leafs to a victory in the 2017 Scotiabank NHL Centennial Classic.

Toronto and Detroit played the fourth overtime game in the NHL's 20 outdoor contests. They also required extra time in their other such meeting, the 2014 Bridgestone NHL Winter Classic at The Big House in Ann Arbor, Mich. – a 3-2 shootout victory by the Maple Leafs.



2016 TIM HORTONS NHL HERITAGE CLASSIC


Investors Group Field – Winnipeg, Man. Oct. 23, 2016 Edmonton Oilers 3 at Winnipeg Jets 0 Attendance: 33,240

Game Summary I Event Summary



Cam Talbot stopped all 31 shots he faced to lead the Oilers past the Jets in front of a sellout crowd of 33,240 at the 2016 Tim Hortons NHL Heritage Classic at Investors Group Field in Winnipeg. Talbot, who became a first-time father with the birth of twins four days prior, recorded the third shutout in the NHL's 19 outdoor games to date. The others: by Calgary's **Miikka Kiprusoff** in the 2011 Tim Hortons NHL Heritage Classic at McMahon Stadium (39 SV vs. MTL) and Anaheim's **Jonas Hiller** in the 2014 Coors Light NHL Stadium Series at Dodger Stadium (36 SV at LAK).

* * * * *





2016 COORS LIGHT NHL STADIUM SERIES

Coors Field – Denver, Colo. Feb. 27, 2016 Detroit Red Wings 5 at Colorado Avalanche 3 Attendance: 50,095

Game Summary I Event Summary


Brad Richards, who started the 2016 Coors Light NHL Stadium Series at Coors Field by becoming the first player to appear in five outdoor NHL contests, lifted the Red Wings past the Avalanche by tallying the winning goal with one minute remaining in regulation. In doing so, he became the first player to register multiple winners in outdoor games; Richards also notched the decider in the Rangers' 3-2 victory over the Flyers in the 2012 Bridgestone NHL Winter Classic at Citizens Bank Park in Philadelphia.



2016 COORS LIGHT NHL STADIUM SERIES

TCF Bank Stadium – Minneapolis, Minn. Feb. 21, 2016 Chicago Blackhawks 1 at Minnesota Wild 6 Attendance: 50,426

Game Summary I Event Summary



University of Minnesota alumnus **Erik Haula** (2010-13) posted 1-2—3 and earned 'First Star' honors to lift the Wild over the Blackhawks in the 2016 Coors Light NHL Stadium Series at TCF Bank Stadium in Minneapolis.

"You're caught in awe and you're looking around and enjoying the moment. And everything that surrounds it is awesome. And then you go out and there's fireworks. The plane [flyover]. Everything's just great," said Wild forward **Jason Pominville**, who also equaled an outdoor NHL game record with 1-2—3. "It's a treat to be able to play in one of these. They never get old. I enjoy watching them when we're not playing in them. It's obviously a lot of fun to play in them."

* * * * * *





2016 BRIDGESTONE NHL WINTER CLASSIC

Gillette Stadium – Foxborough, Mass. Jan. 1, 2016 Montreal Canadiens 5 at Boston Bruins 1 Attendance: 67,246

Game Summary I Event Summary

Massachusetts native **Mike Condon** made 27 saves and **Brendan Gallagher** recorded 1-1—2 in his return from a 17-game absence to lead the Canadiens past the Bruins in the 2016 Bridgestone NHL Winter Classic at Gillette Stadium in Foxborough, Mass.

"Probably the most special [game of my career]," said Condon, who was born in nearby Holliston, Mass. "Bruins-Habs, Gillette Stadium. Winter Classic on New Year's Day. I don't think you could script it any better."



2015 COORS LIGHT NHL STADIUM SERIES


Levi's Stadium – Santa Clara, Calif. Feb. 21, 2015 Los Angeles Kings 2 at San Jose Sharks 1 Attendance: 70,205 Game Summary I Event Summary



Marian Gaborik snapped a 1-1 deadlock at 4:04 of the third period to power the Kings past the Sharks in the 2015 Coors Light NHL Stadium Series at Levi's Stadium in Santa Clara, Calif.

"This was by far the coolest sporting even I've been a part of," said Sharks forward **Tommy Wingels**. "I hope that the NHL continues to put games out here in California. I think it's great for these teams. I think it's great for the fans out here and I think it's great for everyone involved in hockey. I think they'll say the same thing. This was a pretty cool event. We didn't get the result we wanted, but I think this will be a memory we'll cherish for a while."

* * * * * *





2015 BRIDGESTONE NHL WINTER CLASSIC

Nationals Park – Washington, D.C. Jan. 1, 2015 Chicago Blackhawks 2 at Washington Capitals 3 Attendance: 42,832

Game Summary I Event Summary

Knotted at 2-2, **Troy Brouwer** scored the tiebreaking goal with 12.9 seconds remaining in regulation to power the Capitals past the Blackhawks in the 2015 Bridgestone NHL Winter Classic at Nationals Park in Washington, D.C.

"I've had some good moments in my hockey career before," said Brouwer, a seventh-round selection (214th overall) by the Blackhawks in the 2004 NHL Draft. "But this one, with all the intangibles that play a part of it, my parents being able to come into town . . . the dramatic fashion at the end of the game of how it played out, it's definitely going to be a memorable day."



2014 TIM HORTONS NHL HERITAGE CLASSIC

BC Place – Vancouver, B.C.
March 2, 2014
Ottawa Senators 4 at Vancouver Canucks 2
Attendance: 54,194
Game Summary I Event Summary



Trailing 2-0 midway through the first period, the Senators scored four unanswered goals to defeat the Canucks in the 2014 Tim Hortons NHL Heritage Classic, contested in front of 54,194 fans at BC Place in Vancouver.

"It's a big win for us and it's a great venue and it's one of those things that we'll be smiling about for a while, because it's kind of a once-in-a-lifetime experience," said Senators goaltender **Craig Anderson**.

"I thought both teams put on a great show for the fans," added teammate **Clarke MacArthur**, who posted 1-1—2 to spark Ottawa's comeback.

* * * * * *





2014 COORS LIGHT NHL STADIUM SERIES

Soldier Field – Chicago, III.

March 1, 2014

Pittsburgh Penguins 1 at Chicago Blackhawks 5

Attendance: 62,921

Game Summary I Event Summary

Game Summary I Event Summary


Snow fell throughout the game, providing a winter wonderland for the finale of the 2014 Coors Light NHL Stadium Series at Soldier Field. More than 60,000 fans – the fourth-largest crowd in NHL history – braved the elements to watch the Blackhawks defeat the Penguins 5-1.

Captain **Jonathan Toews** led the way with 2-1—3, including the game-winner in highlight-reel fashion, to match the records for goals and points in an outdoor NHL game.



2014 COORS LIGHT NHL STADIUM SERIES

Yankee Stadium – New York, N.Y.
Jan. 29, 2014
New York Rangers 2 at New York Islanders 1
Attendance: 50,027
Game Summary I Event Summary



Henrik Lundqvist made 30 saves and **Daniel Carcillo** scored the tiebreaking goal at 4:36 of the third period to power the Rangers to 2-1 victory over the Islanders and a sweep of their two games at Yankee Stadium as part of the 2014 Coors Light NHL Stadium Series.

"It was another amazing night. I'm just thankful to get this opportunity and also [to] everyone [who] showed up to make it so special," said Lundqvist, who picked up his third outdoor NHL game win. "It's two days that I will remember for the rest of my life."

* * * * *





2014 COORS LIGHT NHL STADIUM SERIES

Yankee Stadium – New York, N.Y. Jan. 26, 2014 New York Rangers 7 at New Jersey Devils 3 Attendance: 50,105 Game Summary I Event Summary

More than 50,000 fans watched the Devils battle the Rangers in the first of a twin bill at Yankee Stadium as part of the 2014 Coors Light NHL Stadium Series.

Trailing 3-1 late in the first period, the Rangers scored six unanswered goals to become the first team to win two outdoor NHL games, following their 3-2 victory over the Flyers in the 2012 Bridgestone NHL Winter Classic at Citizens Bank Park in Philadelphia.



2014 COORS LIGHT NHL STADIUM SERIES

Dodger Stadium – Los Angeles, Calif. Jan. 25, 2014 Anaheim Ducks 3 at Los Angeles Kings 0 Attendance: 54,099 Game Summary I Event Summary



A sold-out crowd of 54,099 packed Dodger Stadium for the first matchup of the four-game 2014 Coors Light NHL Stadium Series, the first regular-season outdoor NHL game played in the U.S. west of the Mississippi River, the southernmost outdoor game in League history and the first-ever outdoor NHL game in California.

Ducks goaltender **Jonas Hiller** made 36 saves to record the second shutout in an outdoor NHL game and also stopped the second penalty shot in outdoor NHL game history, denying Kings forward **Anze Kopitar** at 9:46 of the first period en route to a 3-0 victory.

* * * * * *





2014 BRIDGESTONE NHL WINTER CLASSIC

Michigan Stadium – Ann Arbor, Mich. Jan. 1, 2014

Toronto Maple Leafs 3 at Detroit Red Wings 2 (SO) Attendance: 105,491

Game Summary I Event Summary I Shootout Summary

A record crowd of 105,491 watched the Red Wings and Maple Leafs rekindle their Original Six rivalry at The Big House on the University of Michigan campus in the 2014 Bridgestone NHL Winter Classic.

Snow fell throughout the day, providing the perfect backdrop for a thrilling game. **Tyler Bozak** gave the Maple Leafs a 2-1 advantage early in the third period, but Red Wings forward and Michigan State alum **Justin Abdelkader** knotted the score with 5:32 remaining in regulation. After a scoreless overtime, the teams contested the second shootout in outdoor NHL game history, with Bozak proving the hero behind 41 saves (plus two more in the shootout) from **Jonathan Bernier**, who wore a toque on top of his mask.




2012 BRIDGESTONE NHL WINTER CLASSIC

Citizens Bank Park – Philadelphia, Pa.
Jan. 2, 2012

New York Rangers 3 at Philadelphia Flyers 2

Attendance: 46,967

Game Summary I Event Summary



The historic rivalry between the Flyers and Rangers was on full display when the teams moved outdoors to Citizens Bank Park in the 2012 Bridgestone NHL Winter Classic.

The action on the ice lived up to the sky-high expectations of the capacity crowd, as the tightly contested, physical game hung in the balance with 19.6 seconds remaining in the third period and the Flyers' **Danny Briere** standing alone at center ice after being awarded the first penalty shot in Winter Classic history. When Rangers All-Star goaltender **Henrik Lundqvist** proved to be up to the task, the road team escaped with a narrow 3-2 victory.

* * * * *





2011 TIM HORTONS NHL HERITAGE CLASSIC

McMahon Stadium – Calgary, Alta. Feb. 20, 2011 Montreal Canadiens 0 at Calgary Flames 4 Attendance: 41,022 Game Summary I Event Summary

The Flames played host to the Canadiens in the 2011 Tim Hortons NHL Heritage Classic at Calgary's McMahon Stadium. A festive, sellout crowd of 41,022 braved cold temperatures on a sunny winter afternoon to see the hometown team pick up a 4-0 victory. **Rene Bourque** scored twice for the Flames, who sported retro maroon and yellow uniforms, and goaltender **Miikka Kiprusoff** made 39 saves to record the shutout.

The 2011 Tim Hortons NHL Heritage Classic marked the first NHL game contested outdoors in Canada since 2003.



2011 BRIDGESTONE NHL WINTER CLASSIC

Heinz Field – Pittsburgh, Pa.
Jan. 1, 2011
Washington Capitals 3 at Pittsburgh Penguins 1
Attendance: 68,111
Game Summary I Event Summary



The 2011 Bridgestone NHL Winter Classic was the most-viewed regular-season NHL game in the U.S. in 36 years, with an average of 4.5 million viewers watching in primetime as the Capitals defeated the Penguins in front of more than 68,000 at sold-out Heinz Field. The game, originally scheduled for the afternoon, was played at night under the bright lights of Heinz Field after a storm brought rain and forced the delayed start time.

The Jan. 1 game brought together two of the League's star players – **Sidney Crosby** and **Alex Ovechkin** – and provided an unforgettable experience for both.

The 2011 Bridgestone NHL Winter Classic also brought to life an HBO special titled "24/7 Penguins/Capitals: Road to the NHL Winter Classic," which earned a Sports Emmy Award for outstanding edited sports special.

* * * *





2010 BRIDGESTONE NHL WINTER CLASSIC

Fenway Park – Boston, Mass.
Jan. 1, 2010
Philadelphia Flyers 1 at Boston Bruins 2 (OT)
Attendance: 38,112
Game Summary I Event Summary

The 2010 Bridgestone NHL Winter Classic "turned out to be the equivalent of a walk-off grand slam over the Green Monster at famed Fenway Park." After a magical day at Fenway Park, the third installment of the Winter Classic firmly established the event as a national sports property. Demand for tickets exceeded 307,000 requests and 38,112 attended the game.

"The experience is once-in-a-lifetime," said Flyers head coach **Peter Laviolette**. "Fenway Park. Bruins. Flyers. Forty-thousand people on a perfect day. You couldn't ask for anything better for the game of hockey." **Marco Sturm**'s goal at the 1:57 mark of overtime capped a furious rally by the Bruins, who won by a 2-1 score.



2009 BRIDGESTONE NHL WINTER CLASSIC

Wrigley Field – Chicago, III.
Jan. 1, 2009
Detroit Red Wings 6 at Chicago Blackhawks 4
Attendance: 40,818
Game Summary I Event Summary



Historic Wrigley Field hosted the 2009 Bridgestone NHL Winter Classic. The 40,818 fans packing the ballpark and the thousands more on rooftops across the street enjoyed a fast-paced game played in comfortable 32°F/0°C weather.

The defending Stanley Cup champion Red Wings faced an early 3-1 deficit, but scored five straight goals to defeat the hometown Blackhawks, 6-4. Red Wings forward **Jiri Hudler** scored two goals and goaltender **Ty Conklin**, starting his third outdoor NHL game, made 43 saves in Detroit's victory.

* * * * * *





2008 AMP ENERGY NHL WINTER CLASSIC

Ralph Wilson Stadium – Orchard Park, N.Y. Jan. 1, 2008 Pittsburgh Penguins 2 at Buffalo Sabres 1 (SO)

Attendance: 71,217

Game Summary I Event Summary I Shootout Summary

A festive crowd of 71,217 fans – the most-ever to watch an NHL game – packed Western New York's Ralph Wilson Stadium on Jan. 1, 2008, for the AMP Energy NHL Winter Classic, the first regular-season outdoor NHL game in the U.S.

Played through a steady afternoon snowfall, the event took on a magical feel. In the end, the Penguins topped the Sabres, 2-1, in a shootout as Pittsburgh's 20-year-old captain **Sidney Crosby** finished the game in exciting fashion, beating Buffalo goaltender **Ryan Miller** in the tiebreaker as the snow continued to fall.

"When you see 70,000 people jammed into a stadium to watch hockey, it's a good sign," Crosby said. "The atmosphere and environment, I don't think you can beat that. It's something to look back on and say we had a lot of great memories being a part of it."



2003 MOLSON CANADIAN NHL HERITAGE CLASSIC

Commonwealth Stadium – Edmonton, Alta. Nov. 22, 2003 Montreal Canadiens 4 at Edmonton Oilers 3 Attendance: 57,167

Game Summary I Event Summary



The Molson Canadian NHL Heritage Classic was staged at Edmonton's Commonwealth Stadium on Nov. 22, 2003. In the first-ever regular-season NHL game played outdoors, the Canadiens defeated the hometown Oilers, 4-3, in front of a crowd of 57,167. Temperatures during the latter part of the game dropped below 0°F/-18°C.

"Every guy in here knows how special this moment is," said Canadiens defenseman **Sheldon Souray**. "It's something that we can look back on at the end of our careers and be proud that we were a part of."

Edmonton's **Shawn Horcoff** added, "Walking out there for the first time was pretty amazing. Looking in the stands and seeing that many people was such a big thrill, something that will probably never happen again."

OUTDOOR NHL GAME RECORDS FOR TEAMS, SKATERS AND GOALTENDERS

Hyperlinks Access Expanded Records Sections

Discover NHL Winter Classic Participants in Red/Italics

TEAM RECORDS

MOST GAMES PLAYED

- Chicago Blackhawks (2009 WC, 2014 SS-CHI, 2015 WC, 2016 SS-MIN, 2017 WC, 2019 WC)
 - Philadelphia Flyers (2010 WC, 2012 WC, 2017 SS, 2019 SS, 2021 LT-SUN, 2024 SS)
 - Pittsburgh Penguins (2008 WC, 2011 WC, 2014 SS-CHI, 2017 SS, 2019 SS, 2023 WC)

MOST WINS

5 — New York Rangers (5 GP)

MOST GOALS, ONE TEAM, GAME

- 7 New York Rangers, Jan. 26, 2014 at NJD (Yankee Stadium) (SS)
 - Boston Bruins, Feb. 21, 2021 vs. PHI (Edgewood Tahoe Resort) (LT)

MOST GOALS, ONE TEAM, PERIOD

5 — St. Louis Blues, Jan. 1, 2022 at MIN (2nd Period) (Target Field) (WC)

MOST GOALS, BOTH TEAMS, GAME

11 — New York Rangers (6)-New York Islanders (5), Feb. 18, 2024 (MetLife Stadium) (SS)

MOST GOALS, BOTH TEAMS, PERIOD

7 — Toronto Maple Leafs (4)-Detroit Red Wings (3), Jan. 1, 2017 (3rd Period) (Exhibition Stadium) (CC)

FASTEST TWO GOALS, ONE TEAM

0:16 — New York Islanders, Feb. 18, 2024 vs. NYR (Bo Horvat at 7:18 and Mathew Barzal at 7:34 of 1st Period) (MetLife Stadium) (SS)

FASTEST TWO GOALS, ONE TEAM, FROM START OF GAME

6:19 — Washington Capitals, March 3, 2018 vs. TOR (Evgeny Kuznetsov at 3:50 and Alex Ovechkin at 6:19 of 1st Period) (Navy-Marine Corps Memorial Stadium) (SS)

FASTEST TWO GOALS, ONE TEAM, FROM START OF ANY PERIOD

2:57 — Toronto Maple Leafs, March 13, 2022 at BUF (Ondrej Kase at 0:40 and Auston Matthews at 2:57 of 2nd Period) (Tim Hortons Field) (HC)

MOST POWER-PLAY GOALS, ONE TEAM, GAME

- 3 Chicago Blackhawks, Jan. 1, 2009 vs. DET (Wrigley Field) (WC)
 - New York Rangers, Feb. 18, 2024 at NYI (MetLife Stadium) (SS)

MOST POWER-PLAY GOALS, BOTH TEAMS, GAME

- 5 Chicago Blackhawks (3)-Detroit Red Wings (2), Jan. 1, 2009 (Wrigley Field) (WC)
 - New York Rangers (3)-New York Islanders (2), Feb. 18, 2024 (MetLife Stadium) (SS)

MOST SHORTHANDED GOALS, ONE TEAM, GAME

- 1 Calgary Flames, Feb. 20, 2011 vs. MTL (McMahon Stadium) (HC)
 - Edmonton Oilers, Oct. 23, 2016 at WPG (Investors Group Field (HC)
 - Buffalo Sabres, March 13, 2022 vs. TOR (Tim Hortons Field) (HC)

MOST SHORTHANDED GOALS, BOTH TEAMS, GAME

- 1 Calgary Flames (1)-Montreal Canadiens (0), Feb. 20, 2011 (McMahon Stadium) (HC)
 - Edmonton Oilers (1)-Winnipeg Jets (0), Oct. 23, 2016 (Investors Group Field (HC)
 - Buffalo Sabres (1)-Toronto Maple Leafs (0), March 13, 2022 (Tim Hortons Field) (HC)

MOST SHOTS ON GOAL, ONE TEAM, GAME

48 — Philadelphia Flyers, Feb. 17, 2024 at NJD (MetLife Stadium) (SS)

MOST SHOTS ON GOAL, ONE TEAM, PERIOD

27 — Philadelphia Flyers, Feb. 17, 2024 at NJD (2nd Period) (MetLife Stadium) (SS)

MOST SHOTS ON GOAL, BOTH TEAMS, GAME

88 — Philadelphia Flyers (48)-New Jersey Devils (40), Feb. 17, 2024 (MetLife Stadium) (SS)

MOST SHOTS ON GOAL, BOTH TEAMS, PERIOD

41 — Philadelphia Flyers (27)-New Jersey Devils (14), Feb. 17, 2024 (2nd Period) (MetLife Stadium) (SS)

MOST HITS, ONE TEAM, GAME (Since 2005-06)

- 50 New York Rangers, Jan. 2, 2012 at PHI (Citizens Bank Park) (WC)
 - Pittsburgh Penguins, Feb. 25, 2017 vs. PHI (Heinz Field) (SS)

MOST HITS, ONE TEAM, PERIOD (Since 2005-06)

26 — Pittsburgh Penguins, Feb. 25, 2017 vs. PHI (1st Period) (Heinz Field) (SS)

MOST HITS, BOTH TEAMS, GAME (Since 2005-06)

94 — San Jose Sharks (49)-Los Angeles Kings (45), Feb. 21, 2015 (Levi's Stadium) (SS)

MOST HITS, BOTH TEAMS, PERIOD (Since 2005-06)

42 — Pittsburgh Penguins (26)-Philadelphia Flyers (16), Feb. 25, 2017 (1st Period) (Heinz Field) (SS)

MOST BLOCKED SHOTS, ONE TEAM, GAME (Since 2005-06)

26 — Philadelphia Flyers, Feb. 17, 2024 at NJD (MetLife Stadium) (SS)

MOST BLOCKED SHOTS, ONE TEAM, PERIOD (Since 2005-06)

12 — Pittsburgh Penguins, Feb. 23, 2019 at PHI (2nd Period) (Lincoln Financial Field) (SS)

MOST BLOCKED SHOTS, BOTH TEAMS, GAME (Since 2005-06)

41 — Philadelphia Flyers (26)-New Jersey Devils (15), Feb. 17, 2024 (MetLife Stadium) (SS)

MOST BLOCKED SHOTS, BOTH TEAMS, PERIOD (Since 2005-06)

19 — Vegas Golden Knights (11)-Seattle Kraken (8), Jan. 1, 2024 (1st Period) (T-Mobile Park) (WC)

MOST PENALTY MINUTES, ONE TEAM, GAME

32 — Toronto Maple Leafs, March 13, 2022 at BUF (Tim Hortons Field) (HC)

MOST PENALTY MINUTES, BOTH TEAMS, GAME

62 — Toronto Maple Leafs (32)-Buffalo Sabres (30), March 13, 2022 (Tim Hortons Field) (HC)

* * * * * *

SKATER RECORDS

MOST GAMES PLAYED, CAREER

7 — James van Riemsdyk (PHI, TOR) (2010 WC, 2012 WC, 2014 WC, 2017 CC, 2018 SS, 2019 SS, 2021 LT)

MOST WINS, CAREER

5 — Ryan McDonagh (5 GP)

MOST GOALS, CAREER

4 — David Pastrnak (3 GP)

Tyler Toffoli (3 GP)

MOST GOALS, GAME

- Tyler Toffoli, Los Angeles Kings, Feb. 15, 2020 at COL (Falcon Stadium) (SS)
 - David Pastrnak, Boston Bruins, Feb. 21, 2021 vs. PHI (Edgewood Tahoe Resort) (LT)

MOST GOALS, PERIOD

- 2 Jiri Hudler, Detroit Red Wings, Jan. 1, 2009 at CHI (2nd Period) (Wrigley Field) (WC)
 - Patrik Elias, New Jersey Devils, Jan. 26, 2014 vs. NYR (1st Period) (Yankee Stadium) (SS)
 - Mats Zuccarello, New York Rangers, Jan. 26, 2014 at NJD (2nd Period) (Yankee Stadium) (SS)
 - Vladimir Tarasenko, St. Louis Blues, Jan. 2, 2017 vs. CHI (3rd Period) (Busch Stadium) (WC)
 - Tyler Toffoli, Los Angeles Kings, Feb. 15, 2020 at COL (3rd Period) (Falcon Stadium) (SS)
 - Jordan Kyrou, St. Louis Blues, Jan. 1, 2022 at MIN (2nd Period) (Target Field) (WC)
 - Jake DeBrusk, Boston Bruins, Jan. 2, 2023 vs. PIT (3rd Period) (Fenway Park) (WC)
 - Owen Tippett, Philadelphia Flyers, Feb. 17, 2024 at NJD (2nd Period) (MetLife Stadium) (SS)
 - Vincent Trocheck, New York Rangers, Feb. 18, 2024 at NYI (2nd Period) (MetLife Stadium) (SS)

MOST GAME-WINNING GOALS, CAREER

2 — Brad Richards (5 GP)

MOST ASSISTS, CAREER

7 — Henrik Zetterberg (4 GP)

MOST ASSISTS, GAME

- 3 Marian Hossa, Detroit Red Wings, Jan. 1, 2009 at CHI (Wrigley Field) (WC)
 - Henrik Zetterberg, Detroit Red Wings, Jan. 1, 2009 at CHI (Wrigley Field) (WC)
 - Henrik Zetterberg, Detroit Red Wings, Jan. 1, 2017 at TOR (Exhibition Stadium) (CC)
 - Noah Dobson, New York Islanders, Feb. 18, 2024 vs. NYR (MetLife Stadium) (SS)

MOST ASSISTS, PERIOD

2 — 26 tied

MOST POINTS. CAREER

- 7 Jonathan Toews (2-5—7 in 6 GP)
 - Henrik Zetterberg (0-7—7 in 4 GP)

MOST POINTS, GAME

4 — Jordan Kyrou (2-2—4), St. Louis Blues, Jan. 1, 2022 at MIN (Target Field) (WC)

MOST POINTS, PERIOD

4 — Jordan Kyrou (2-2—4), St. Louis Blues, Jan. 1, 2022 at MIN (2nd Period) (Target Field) (WC)

MOST GOALS, ROOKIE, GAME

- Anthony Mantha, Detroit Red Wings, Jan. 1, 2017 at TOR (Exhibition Stadium) (CC)
 - Auston Matthews, Toronto Maple Leafs, Jan. 1, 2017 vs. DET (Exhibition Stadium) (CC)
 - Peyton Krebs, Buffalo Sabres, March 13, 2022 vs. TOR (Tim Hortons Field) (HC)

MOST ASSISTS, ROOKIE, GAME

- Connor Brown, Toronto Maple Leafs, Jan. 1, 2017 vs. DET (Exhibition Stadium) (CC)
 - Zach Hyman, Toronto Maple Leafs, Jan. 1, 2017 vs. DET (Exhibition Stadium) (CC)
 - Jake Guentzel, Pittsburgh Penguins, Feb. 25, 2017 vs. PHI (Heinz Field) (SS)

MOST POINTS, ROOKIE, GAME

- 3 Anthony Mantha (2-1—3), Detroit Red Wings, Jan. 1, 2017 at TOR (Exhibition Stadium) (CC)
 - Connor Brown (1-2—3), Toronto Maple Leafs, Jan. 1, 2017 vs. DET (Exhibition Stadium) (CC)

FASTEST GOALS, FROM START OF GAME

0:21 — Colby Armstrong, Pittsburgh Penguins, Jan. 1, 2008 at BUF (Ralph Wilson Stadium) (WC)

FASTEST GOALS, FROM START OF ANY PERIOD

0:10 — Artemi Panarin, New York Rangers, Feb. 18, 2024 at NYI (Overtime) (MetLife Stadium) (SS)

MOST POWER-PLAY GOALS, CAREER

2 — James van Riemsdyk (7 GP)

MOST POWER-PLAY GOALS, GAME

1 — 47 tied

MOST SHORTHANDED GOALS, CAREER

- 1 Anton Babchuk (1 GP)
 - Tage Thompson (1 GP)
 - Mark Letestu (2 GP)

MOST SHORTHANDED GOALS, GAME

- Anton Babchuk, Calgary Flames, Feb. 20, 2011 vs. MTL (McMahon Stadium) (HC)
 - Mark Letestu, Edmonton Oilers, Oct. 23, 2016 at WPG (Investors Group Field) (HC)
 - Tage Thompson, Buffalo Sabres, March 13, 2022 vs. TOR (Tim Hortons Field) (HC)

MOST SHOTS ON GOAL, CAREER

25 — Evgeni Malkin (6 GP)

MOST SHOTS ON GOAL, GAME

11 — Rene Bourque, Calgary Flames, Feb. 20, 2011 vs. MTL (McMahon Stadium) (HC)

MOST SHOTS ON GOAL, PERIOD

6 — Owen Tippett, Philadelphia Flyers, Feb. 17, 2024 at NJD (2nd Period) (MetLife Stadium) (SS)

MOST FACE-OFFS TAKEN, CAREER

153 — Sidney Crosby (6 GP)

MOST FACE-OFFS TAKEN, GAME

38 — Jay McClement, Toronto Maple Leafs, Jan. 1, 2014 at DET (Michigan Stadium) (WC)

MOST FACE-OFFS WON, CAREER

84 — Jonathan Toews (6 GP)

MOST FACE-OFFS WONS, GAME

21 — Sean Couturier, Philadelphia Flyers, Feb. 23, 2019 vs. PIT (Lincoln Financial Field) (SS)

MOST TIME ON ICE, CAREER

152:34 — Duncan Keith (6 GP)

MOST TIME ON ICE, GAME

33:02 — Roman Josi, Nashville Predators, Jan. 1, 2020 at DAL (Cotton Bowl Stadium) (WC)

HIGHEST PLUS/MINUS, CAREER

+8 — Brendan Smith (4 GP)

HIGHEST PLUS/MINUS. GAME

- +4 Marc Staal, New York Rangers, Jan. 26, 2014 at NJD (Yankee Stadium) (SS)
 - Anton Stralman, New York Rangers, Jan. 26, 2014 at NJD (Yankee Stadium) (SS)
 - Brandon Saad, Chicago Blackhawks, March 1, 2014 vs. PIT (Soldier Field) (SS)
 - David Pastrnak, Boston Bruins, Feb. 21, 2021 vs. PHI (Edgewood Tahoe Resort) (LT)
 - Peyton Krebs, Buffalo Sabres, March 13, 2022 vs. TOR (Tim Hortons Field) (HC)
 - Zach Hyman, Edmonton Oilers, Oct. 29, 2023 vs. CGY (Commonwealth Stadium) (HC)
 - Brendan Smith, New Jersey Devils, Feb. 17, 2024 vs. PHI (MetLife Stadium) (SS)

MOST HITS, CAREER

15 — Scott Hartnell (2 GP)

MOST HITS, GAME

13 — Scott Hartnell, Philadelphia Flyers, Jan. 2, 2012 vs. NYR (Citizens Bank Park) (WC)

MOST BLOCKED SHOTS, CAREER

12 — Ryan McDonagh (5 GP)

MOST BLOCKED SHOTS, GAME

8 — Erik Karlsson, Ottawa Senators, Dec. 16, 2017 vs. MTL (Lansdowne Park) (NC)

* * * * * *

GOALTENDER RECORDS

MOST GAMES PLAYED, CAREER

4 — Corey Crawford (CHI) (2014 SS, 2015 WC, 2016 SS, 2017 WC)

Henrik Lundqvist (NYR) (2012 WC, 2014 SS [2 GP], 2018 WC)

MOST WINS, CAREER

4 — Henrik Lundqvist (4 GP)

MOST SAVES, CAREER

114 — Henrik Lundqvist (4 GP)

MOST SAVES, GAME

45 — Nico Daws, New Jersey Devils, Feb. 17, 2024 vs. PHI (MetLife Stadium) (SS)

MOST SAVES, PERIOD

25 — Nico Daws, New Jersey Devils, Feb. 17, 2024 vs. PHI (2nd Period) (MetLife Stadium) (SS)

MOST SHOTS AGAINST, CAREER

124 — Corey Crawford (4 GP)

MOST SHOTS AGAINST, GAME

48 — Nico Daws, New Jersey Devils, Feb. 17, 2024 vs. PHI (MetLife Stadium) (SS)

MOST SHOTS AGAINST, PERIOD

27 — Nico Daws, New Jersey Devils, Feb. 17, 2024 vs. PHI (2nd Period) (MetLife Stadium) (SS)

PENALTY SHOTS

- * Daniel Briere (Philadelphia) unsuccessful against Henrik Lundqvist (NY Rangers), at 19:40 of the 3rd Period, Jan. 2, 2012 (Citizens Bank Park) (WC)
- * Anze Kopitar (Los Angeles) unsuccessful against Jonas Hiller (Anaheim), at 9:46 of the 1st Period, Jan. 25, 2014 (Dodger Stadium) (SS)
- * Derek Stepan (NY Rangers) scored against Cory Schneider (New Jersey), at 10:06 of the 3rd Period, Jan. 26, 2014 (Yankee Stadium) (SS)
- * Denis Gurianov (Dallas) unsuccessful against Pekka Rinne (Nashville), at 8:38 of the 1st Period, Jan. 1, 2020 (Cotton Bowl Stadium) (WC)

OUTDOOR NHL GAME REGISTER

Discover NHL Winter Classic Participants in Red/Italics

		_	_	_	_		
Skater	GP	G	Α	P	+/-	PIM	Team(s)
ABDELKADER, Justin	2	2	0	2	-1	2	DET 2014, DET 2016
ACCIARI, Noel	1	0	0	0	-1	0	BOS 2019
ADAMS, Craig	3	0	0	0	-2	0	CHI 2009, PIT 2011, PIT 2014
ADDISON, Calen	1	0	0	0	-2	0	MIN 2022
AFINOGENOV, Maxim	1	0	0	0	Ε	2	BUF 2008
AHO, Sebastian	1	0	0	0	Ε	0	CAR 2023
ALFREDSSON, Daniel	1	1	0	1	1	0	DET 2014
ALLEN, Bryan	1	0	0	0	1	2	ANA 2014
ALZNER, Karl	3	0	0	0	Ε	0	WSH 2011, WSH 2015, MTL 2017
AMADIO, Michael	2	0	0	0	-2	0	LAK 2020, VGK 2024
ANDERSSON, Joakim	1	0	0	0	-1	0	DET 2014
ANDERSSON, Rasmus	1	0	0	0	Ε	0	CGY 2019
ANDREOFF, Andy	1	0	0	0	-1	2	PHI 2021
ANISIMOV, Artem	4	0	0	0	-2	4	NYR 2012, CHI 2016, CHI 2017, CHI 2019
ARMIA, Joel	1	0	0	0	Ε	0	WPG 2016
ARMSTRONG, Colby	1	1	0	1	1	4	PIT 2008
ARVIDSSON, Viktor	1	0	0	0	Ε	0	NSH 2020
ASHAM, Arron	2	0	0	0	Ε	0	PHI 2010, PIT 2011
ASPLUND, Rasmus	1	0	0	0	-1	0	BUF 2022
ASTON-REESE, Zach	1	0	1	1	1	0	PIT 2019
ATHANASIOU, Andreas	2	0	0	0	-1	0	DET 2016, DET 2017
ATKINSON, Cam	1	0	0	0	-2	0	PHI 2024
AUBE-KUBEL, Nicolas	2	0	0	0	-2	0	PHI 2021, WSH 2023
BABCHUK, Anton	1	1	0	1	1	0	CGY 2011
BACKLUND, Mikael	3	0	Ö	0	-1	Ö	CGY 2011, CGY 2019, CGY 2023
BACKSTROM, Nicklas	4	1	3	4	1	4	WSH 2011, WSH 2015, WSH 2018, WSH 2023
BAHL, Kevin	1	Ö	Ő	0	Ė	0	NJD 2024
BAILEY, Josh	1	Ö	Ö	Ö	Ē	Ö	NYI 2014
BAILEY, Justin	1	Ö	Ö	Ö	<u>-</u> -1	Ö	PHI 2019
BARBASHEV, Ivan	2	1	1	2	1	0	STL 2022, VGK 2024
BARBERIO, Mark	1	0	1	1	3	0	MTL 2016
BARKER, Cam	i	0	Ö	Ö	Ē	0	CHI 2009
BARRIE, Tyson	1	1	Ő	1	-3	Ö	COL 2016
BARTULIS, Oskars	1	Ö	0	Ö	Ē	2	PHI 2010
BARZAL, Mathew	i	1	0	1	-1	2	NYI 2024
BASTIAN, Nathan	1	2	0	2	2	0	NJD 2024
BEAGLE, Jay	3	0	1	1	É	0	WSH 2011, WSH 2015, WSH 2018
BEAUCHEMIN, Francois	2	0	0	Ö	2	0	ANA 2014, COL 2016
BEAULIEU, Nathan	2	0	1	1	1	2	MTL 2016, BUF 2018
BEGIN, Steve	2	0	Ö	Ó	-3	0	MTL 2003, BOS 2010
BELESKEY, Matt	2	1	0	1	2	0	ANA 2014, BOS 2016
BELLEMARE, Pierre-Edouard	4	Ö	0	Ö	Ē	7	PHI 2017, COL 2020, COL 2021, TBL 2022
BENIERS, Matty	1	0	0	0	E	0	SEA 2024
BENN, Jamie	1	0	1	1	E	0	DAL 2020
BENN, Jordie	2	0	Ö	0	-2	0	MTL 2017, MIN 2022
BENNETT, Sam	1	0	0	0	E	2	CGY 2019
BENNING, Matthew	1	0	0	0	-1	2	NSH 2022
BERGERON, Marc-Andre	1	0	0	0	-1 -1	0	EDM 2003
BERGERON, Patrice	5	1	3	4	5	0	
BERGLUND, Patrik	1	1	0	1	1	0	BOS 2010, BOS 2016, BOS 2019, BOS 2021, BOS 2023 STL 2017
BERNIER, Steve	1	0	0	0	-1	0	NJD 2014
BERTUZZI, Todd	1	0	0	0	E	0	DET 2014
BETTS, Blair	1	0	0	0	E	0	PHI 2010
	1		0	0	1		NYR 2012
BICKELL Bruen	1	0	-			0	
BICKELL, Bryan	2 1	1	0	1	E -1	2	CHI 2014, CHI 2015
BIEKSA, Kevin	1	0	0	0		0	VAN 2014
BIGRAS, Chris	 	0	0	0	1	2	COL 2016
BITETTO, Anthony	1	0	0	0	E	0	WPG 2019
BITZ, Byron	1	0	0	0	E	0	BOS 2010
BJORK, Anders	1	0	0	0	-1	4	BOS 2021
BJORKSTRAND, Oliver	1	0	0	0	2	0	SEA 2024
BJUGSTAD, Nick	2	0	1	1	-1	0	PIT 2019, MIN 2022
BLACKWELL, Colin	1	0	0	0	-1	4	NSH 2020
							44

Skater	GP	G	Α	Р	+/-	PIM	Team(s)
BLUEGER, Teddy	1	0	0	0	E	2	PIT 2023
BODNARCHUK, Andrew	1	0	0	0	E	2	COL 2016
BOGOSIAN, Zach	1	0	0	0	-1 _	4	BUF 2018
BOLLAND, Dave BOLLIG, Brandon	1 1	0 0	0 0	0 0	E E	0 0	CHI 2009 CHI 2014
BONINO, Nick	3	1	1	2	2	0	ANA 2014, PIT 2017, NSH 2020
BOOTH, David	1	Ö	0	0	1	0	VAN 2014, 111 2017, NOT 2020
BORGEN, Will	1	1	Ö	1	1	Ö	SEA 2024
BORTUZZO, Robert	1	0	0	0	-2	0	PIT 2014
BOUCHARD, Evan	1	1	0	1	1	0	EDM 2023
BOUILLON, Francis	1	0	0	0	Е	2	MTL 2003
BOURDON, Marc-Andre	1	0	0	0	-1	0	PHI 2012
BOURQUE, Gabriel	1	0	0	0	E	0	WPG 2019
BOURQUE, Rene	1	2	0	2	1 E	0	CGY 2011
BOUWMEESTER, Jay BOYCHUK, Johnny	2 1	0 0	1 0	1 0	E	2 2	CGY 2011, STL 2017 BOS 2010
BOYLE, Brian	3	0	2	2	2	4	NYR 2012, NYR 2014 (x2)
BOZAK, Tyler	4	1	0	1	Ē	0	TOR 2014, TOR 2017, TOR 2018, STL 2022
BRASSARD, Derick	3	0	3	3	3	2	NYR 2014 (x2), OTT 2017
BRATT, Jesper	1	0	1	1	2	0	NJD 2024
BRAUN, Justin	1	0	0	0	E	0	SJS 2015
BREWER, Eric	1	1	0	1	E	0	EDM 2003
BRIERE, Daniel	2	0	0	0	E	2	PHI 2010, PHI 2012
BRISEBOIS, Patrice	1 1	0	2	2	1	0	MTL 2003
BROBERG, Philip BRODIE, TJ	2	0 0	0 1	0 1	1 -1	0 4	EDM 2023 CGY 2019, TOR 2022
BRODZIAK, Kyle	1	0	0	Ó	-, E	0	STL 2017
BRODZINSKI, Jonny	i	0	1	1	-1	0	NYR 2024
BROUWER, Troy	2	1	0	1	-1	2	CHI 2009, WSH 2015
BROWN, Connor	3	1	2	3	Е	2	TOR 2017, TOR 2018, EDM 2023
BROWN, Dustin	3	0	0	0	-1	2	LAK 2014, LAK 2015, LAK 2020
BROWN, Logan	1	0	0	0	-1	2	STL 2022
BRUNNER, Damien	1	0	0	0	-1	0	NJD 2014
BRYSON, Jacob	1	0	0	0	1	0	BUF 2022
BUCHNEVICH, Pavel BULIS, Jan	2 1	<i>0</i> 0	1 0	1 0	1 E	<i>0</i> 0	NYR 2018, STL 2022 MTL 2003
BUNNAMAN, Connor	1	0	0	0	Ē	0	PHI 2021
BUNTING, Michael	i	0	0	0	-2	12	TOR 2022
BURAKOVSKY, Andre	4	0	Ö	Ō	1	4	WSH 2018, COL 2020, COL 2021, SEA 2024
BURMISTROV, Alexander	1	0	0	0	Е	0	WPG 2016
BURNS, Brent	2	1	1	2	-1	0	SJS 2015, CAR 2023
BURROWS, Alexandre	2	0	0	0	-1	2	VAN 2014, OTT 2017
BYFUGLIEN, Dustin	2	0	0	0	-3	2	CHI 2009, WPG 2016
BYRAM, Bowen	1 2	0	0 0	0	E 1	0	COL 2021
BYRON, Paul CALLAHAN, Ryan	3	2 0	2	2 2	1	0 2	MTL 2016, MTL 2017 NYR 2012, NYR 2014 (x2)
CALVERT, Matt	2	0	0	0	Ė	0	COL 2020, COL 2021
CAMMALLERI, Michael	1	Ö	Ö	Ö	-1	Ö	MTL 2011
CAMPBELL, Brian	3	1	1	2	-4	4	BUF 2008, CHI 2009, CHI 2017
CARCILLO, Daniel	4	1	0	1	Е	11	PHI 2010, NYR 2014 (x2), CHI 2015
CAREY, Paul	1	1	0	1	1	0	NYR 2018
CARLE, Matt	2	0	1	1	-1	2	PHI 2010, PHI 2012
CARLO, Brandon CARLSON, John	3 3	0 1	0 2	0 3	2 -1	4 4	BOS 2019, BOS 2021, BOS 2023 WSH 2011, WSH 2015, WSH 2018
CARLSON, JOHN CARR, Daniel	2	0	0	0	-1 -1	0	MTL 2016, MTL 2017
CARRICK, Connor	1	0	1	1	1	0	TOR 2017
CARRIER, William	2	Ö	0	0	-1	2	VGK 2021, VGK 2024
CARTER, Jeff	5	0	3	3	-4	4	PHI 2010, LAK 2014, LAK 2015, LAK 2020, PIT 2023
CARTER, Ryan	2	1	1	2	Е	4	NJD 2014, MIN 2016
CATES, Noah	1	0	0	0	E	0	PHI 2024
CAVE, Colby	1	0	0	0	-1	0	BOS 2019
CECI, Cody	3	1	0	1	4	0	OTT 2014, OTT 2017, EDM 2023
CERNAK, Erik	1 1	0	0	0	E E	0 2	TBL 2022 OTT 2017
CHABOT, Thomas CHARA, Zdeno	3	0 0	0 1	0 1	E	2	BOS 2010, BOS 2016, BOS 2019
CHATFIELD, Jalen	1	0	1	1	2	0	CAR 2023
CHELIOS, Chris	1	Ő	0	0	Ē	Ö	DET 2009
•							

Skater	GP	G	Α	Р	+/-	PIM	Team(s)
CHIAROT, Ben	1	0	0	0	E	0	WPG 2016
CHIMERA, Jason	3	0	2	2	3	4	EDM 2003, WSH 2011, WSH 2015
CHRISTENSEN, Erik	1	0	0	0	Е	0	PIT 2008
CIRELLI, Anthony	1	0	0	0	1	0	TBL 2022
CIZIKAS, Casey	2	0	0	0	1	0	NYI 2014, NYI 2024
CLAESSON, Fredrik	1	0	0	0	1_	0	OTT 2017
CLARKSON, David	1	0	0	0	E	0	TOR 2014
CLEARY, Daniel	2	0	1	1	E	0	DET 2009, DET 2014
CLIFFORD, Kyle	2	1	0	1 2	1	5	LAK 2014, LAK 2015
CLIFTON, Connor	2 1	0 0	2 1	1	2 -2	0	BOS 2021, BOS 2023 NJD 2014
CLOWE, Ryane CLUTTERBUCK, Cal	2	0	2	2	- <u>-</u> 1	0 0	NYI 2014 NYI 2014, NYI 2024
COBURN, Braydon	2	0	0	0	1	0	PHI 2010, PHI 2012
COGLIANO, Andrew	2	1	0	1	2	0	ANA 2014, DAL 2020
COLE, Ian	2	0	0	0	1	0	PIT 2017, COL 2020
COLEMAN, Blake	1	Ö	Ö	Ö	-1	2	CGY 2023
COLTON, Ross	1	Ö	0	0	Ē	0	TBL 2022
COMEAU, Blake	2	1	1	2	Е	4	COL 2016, DAL 2020
COMPHER, J.T.	2	0	0	0	-2	0	COL 2020, COL 2021
CONACHER, Cory	1	0	0	0	Ε	0	OTT 2014
CONDRA, Erik	1	0	1	1	1	0	OTT 2014
CONNOLLY, Brett	2	0	0	0	-1	0	BOS 2016, WSH 2018
CONNOLLY, Tim	1	0	1	1	Е	2	BUF 2008
CONNOR, Kyle	2	0	1	1	E	0	WPG 2016, WPG 2019
COOKE, Matt	1	0	0	0	Е	0	PIT 2011
COPP, Andrew	1	0	0	0	Е	2	WPG 2019
CORONATO, Matt	1	0	0	0	-1	0	CGY 2023
COTTER, Paul	1	0	0	0	-2	0	VGK 2024
COUSINS, Nick	1	0	0	0	-1	0	PHI 2017
COUTURE, Logan	1	0	0	0	1	0	SJS 2015
COUTURIER, Sean	5	2	2	4	-6	2	PHI 2012, PHI 2017, PHI 2019, PHI 2021, PHI 2024
COYLE, Charlie COZENS, Dylan	3 1	1 0	0 1	1 1	1 3	0 10	MIN 2016, BOS 2021, BOS 2023 BUF 2022
CROSBY, Sidney	6	2	2	4	-3	0	
CROSS, Cory	1	0	0	0	-3 -1	2	PIT 2008, PIT 2011, PIT 2014, PIT 2017, PIT 2019, PIT 2023 EDM 2003
CULLEN, Matt	2	1	0	1	1	2	PIT 2017, PIT 2019
CUYLLE, Will	1	0	Ö	0	Ė	0	NYR 2024
DACKELL, Andreas	1	Ö	Ö	Ö	-1	Ö	MTL 2003
DAHLIN, Rasmus	1	0	0	0	Е	2	BUF 2022
DAHLSTROM, Carl	2	0	0	0	1	0	CHI 2019, WPG 2019
DALPE, Zac	1	0	0	0	-1	0	VAN 2014
D'AMIGO, Jerry	1	0	0	0	Е	0	TOR 2014
DANAULT, Phillip	2	0	0	0	-2	6	CHI 2016, MTL 2017
DATSYUK, Pavel	3	1	0	1	2	4	DET 2009, DET 2014, DET 2016
de HAAN, Calvin	2	0	0	0	3	0	NYI 2014, CAR 2023
DeBRINCAT, Alex	1	0	0	0	-1	0	CHI 2019
DeBRUSK, Jake	3	2	0	2	1	0	BOS 2019, BOS 2021, BOS 2023
DeKEYSER, Danny	3	0	0	0	-3	2	DET 2014, DET 2016, DET 2017
DEL ZOTTO, Michael	1 1	0 0	0 1	0 1	E 1	0 2	NYR 2012
DERMOTT, Travis DESHARNAIS, David	3	1	0	1	Ë	4	TOR 2018 MTL 2011, MTL 2016, NYR 2018
DESHARNAIS, Vincent	1	1	0	1	1	2	EDM 2023
DESJARDINS, Andrew	3	0	0	0	-1	0	SJS 2015, CHI 2016, CHI 2017
DESLAURIERS, Nicolas	2	0	0	0	-1	2	MTL 2017, PHI 2024
DESPRES, Simon	1	Ö	0	Ö	-1	4	PIT 2014
DIAZ, Raphael	1	Ö	0	Ö	-1	0	VAN 2014
DICKINSON, Jason	1	0	1	1	1	0	DAL 2020
DILLON, Brenden	1	0	0	0	Е	2	SJS 2015
DJOOS, Christian	1	0	0	0	E	0	WSH 2018
DOBSON, Noah	1	0	3	3	Ε	0	NYI 2024
DONOVAN, Matt	1	0	1	1	1	0	NYI 2014
DONSKOI, Joonas	2	0	0	0	-2	2	COL 2020, COL 2021
DOUGHTY, Drew	3	0	0	0	2	2	LAK 2014, LAK 2015, LAK 2020
DRAISAITL, Leon	2	0	2	2	3	2	EDM 2016, EDM 2023
DRAPER, Kris	1	0	0	0	-1	0	DET 2009
DROUIN, Jonathan	1	0	0	0	-2	0	MTL 2017
DRYSDALE, Jamie	1	0	0	0	-2	2	PHI 2024

Skotov	CD	•	^	В	.,	DIM	Teem(e)
Skater DUBE, Dillon	GP 1	G 0	A 0	P 0	+/- -3	PIM 0	Team(s) CGY 2023
DUBINSKY, Brandon	1	0	1	1	-3 1	0	NYR 2012
DUCHENE, Matt	4	1	1	2	Ė	0	COL 2016, OTT 2017, NSH 2020, NSH 2022
DUEHR, Walker	1	Ö	0	0	Ē	0	CGY 2023
DUHAIME, Brandon	1	Ö	Õ	Ö	<u>-</u> 2	Ö	MIN 2022
DUMBA, Mathew	2	1	Ö	1	3	2	MIN 2016, MIN 2022
DUMONT, Gabriel	1	0	Ö	0	Ĕ	0	OTT 2017
DUMOULIN, Brian	4	Ö	1	1	1	2	PIT 2017, PIT 2019, PIT 2023, SEA 2024
DUNN, Vince	1	0	1	1	2	0	SEA 2024
DUPUIS, Pascal	1	0	0	0	-1	0	PIT 2011
DVORAK, Radek	1	0	1	1	1	0	EDM 2003
DZINGEL, Ryan	1	0	0	0	Е	0	OTT 2017
EAGER, Ben	1	1	0	1	Ε	2	CHI 2009
EAKIN, Cody	1	0	0	0	Ε	0	BUF 2022
EAVES, Patrick	1	0	0	0	Ε	0	DET 2014
EBERLE, Jordan	2	0	0	0	E	0	EDM 2016, SEA 2024
EDLER, Alexander	1	0	0	0	-1	0	VAN 2014
EDMUNDSON, Joel	1	0	0	0	2	0	STL 2017
EDSTROM, Adam	1	0	0	0	E	0	NYR 2024
EHLERS, Nikolaj	2	0	0	0	-1	0	WPG 2016, WPG 2019
EICHEL, Jack	2	0	0	0	-1	0	BUF 2018, VGK 2024
EKHOLM, Mattias	3	0	0	0	-1	0	NSH 2020, NSH 2022, EDM 2023
ELIAS, Patrik	1	2	0	2	E	2	NJD 2014
ELLER, Lars	4	0	0	0	E	6	MTL 2011, MTL 2016, WSH 2018, WSH 2023
ELLIS, Ryan	1	0	0	0	E	0	NSH 2020
EMELIN, Alexei	1	0	1	1	3	0	MTL 2016
ENGELLAND, Deryk	2 2	0 0	0 1	0 1	-2 E	0 2	PIT 2011, PIT 2014
ENGVALL, Pierre ENSTROM, Toby	1	0	0	0	-1	0	TOR 2022, NYI 2024 WPG 2016
ERICSSON, Jonathan	2	1	0	1	2	0	DET 2016, DET 2017
ERIKSSON, Loui	1	Ö	0	Ö	Ē	0	BOS 2016
ERNE, Adam	1	0	0	0	Ē	0	EDM 2023
ERSKINE, John	1	Ö	1	1	Ē	7	WSH 2011
FABBRI, Robby	1	Ö	2	2	2	2	STL 2017
FABBRO, Dante	2	1	0	1	- <u>1</u>	0	NSH 2020, NSH 2022
FAKSA, Radek	1	0	1	1	1	2	DAL 2020
FARABEE, Joel	2	1	0	1	-4	0	PHI 2021, PHI 2024
FAST, Jesper	2	0	1	1	Ε	0	NYR 2018, CAR 2023
FAULK, Justin	1	0	0	0	E	0	STL 2022
FAYNE, Mark	1	0	1	1	1	2	NJD 2014
FEDOTENKO, Ruslan	1	0	0	0	-1	0	NYR 2012
FEHERVARY, Martin	1	0	0	0	Ε	0	WSH 2023
FEHR, Eric	3	3	1	4	3	2	WSH 2011, WSH 2015, PIT 2017
FERENCE, Andrew	1	0	0	0	Е	0	BOS 2010
FERGUSON, Scott	1	0	0	0	-1	0	EDM 2003
FERRARO, Landon	1	0	0	0	E	0	BOS 2016
FIALA, Kevin	1	1	0	1	E	0	MIN 2022
FILPPULA, Valtteri	1	0	0	0	-1	2	DET 2009
FISTRIC, Mark	1	0	0	0	E	0	ANA 2014
FLEISCHMANN, Tomas	1	0 0	0 1	0 1	1	0	MTL 2016
FLYNN, Brian FOEGELE, Warren	1	0	0	0	2 E	0 0	MTL 2016 EDM 2023
FOLIGNO, Marcus	1	0	0	0	Ē	0	MIN 2022
FOLIGNO, Nick	1	0	0	0	E	0	BOS 2023
FOLIN, Christian	1	0	0	0	Ē	Ö	MIN 2016
FONTAINE, Justin	1	0	1	1	Ē	0	MIN 2016
FOOTE, Cal	1	0	1	1	1	0	TBL 2022
FORBORT, Derek	1	Ö	0	Ö	-1	Ö	BOS 2023
FORSBACKA KARLSSON, J	lakob 1	Ö	Ö	Ö	-1	Ö	BOS 2019
FORSBERG, Filip	2	1	1	2	Ė	0	NSH 2020, NSH 2022
FORSLING, Gustav	1	Ö	Ö	0	-1	2	CHI 2019
FOWLER, Cam	1	0	0	0	1	0	ANA 2014
FOX, Adam	1	0	2	2	1	0	NYR 2024
FRANSON, Cody	1	0	0	0	-2	0	TOR 2014
FRANZEN, Johan	1	0	1	1	2	0	DET 2009
FRASER, Colin	2	0	0	0	-1	2	CHI 2009, LAK 2014
FRATTIN, Matt	1	0	0	0	-1	0	LAK 2014

Skater	GP	G	Α	Р	+/-	PIM	Team(s)
FREDERIC, Trent	2	1	0	1	-1	0	BOS 2021, BOS 2023
FRIEDMAN, Mark	2	0	0	0	-1	0	PHI 2021, PIT 2023
FRK, Martin	1	0	0	0	- <u>1</u>	0	LAK 2020
FROESE, Byron	1	0	0	0	E	2	MTL 2017
FROLIK, Michael FROST, Morgan	1	0 0	0 1	0 1	E -2	0 2	CGY 2019 PHI 2024
GABORIK, Marian	2	1	0	1	-2 E	0	NYR 2012, LAK 2015
GAGNE, Simon	1	Ö	0	Ö	Ē	0	PHI 2010
GALCHENYUK, Alex	2	0	Ō	Ō	-3	Ō	MTL 2016, MTL 2017
GALLAGHER, Brendan	2	1	1	2	1	0	MTL 2016, MTL 2017
GARDINER, Jake	3	0	2	2	1	0	TOR 2014, TOR 2017, TOR 2018
GARRISON, Jason	1	1	0	1	-1	0	VAN 2014
GAUDREAU, Frederick	1	0	0	0	-1 _	0	MIN 2022
GAUDREAU, Johnny GAUNCE, Cameron	1	0 0	1 0	1 0	E E	0 2	CGY 2019 PIT 2017
GAUSTAD, Paul	1	0	0	0	Ē	0	BUF 2008
GAUTHIER, Frederik	1	0	Ō	Ō	Ē	Ō	TOR 2017
GELINAS, Eric	1	0	0	0	-2	0	NJD 2014
GETZLAF, Ryan	1	0	1	1	1	0	ANA 2014
GIBBONS, Brian	1	0	0	0	-1	0	PIT 2014
GILBERT, Dennis	1	0	0	0	E	2	CGY 2023
GILL, Hal GIONTA, Brian	1 1	0 0	0 0	0 0	E -1	2 0	MTL 2011 MTL 2011
GIONTA, Bhan GIONTA, Stephen	1	0	0	0	-1 -1	0	NJD 2014
GIORDANO, Mark	2	Ö	Ö	Ö	1	2	CGY 2011, CGY 2019
GIRARD, Samuel	2	2	Ō	2	1	0	COL 2020, COL 2021
GIRARDI, Dan	3	0	0	0	Е	0	NYR 2012, NYR 2014 (x2)
GIRGENSONS, Zemgus	1	0	0	0	-1	0	BUF 2018
GIROUX, Claude	4	2	2	4	3	0	PHI 2010, PHI 2012, PHI 2017, PHI 2019
GLASS, Cody	1	0	0	0	1	0	VGK 2021
GLASS, Tanner	1 1	0 0	0 1	0 1	-2 1	2 0	PIT 2014 CGY 2011
GLENCROSS, Curtis GLENDENING, Luke	3	0	1	1	Ė	0	DET 2014, DET 2016, DET 2017
GOLIGOSKI, Alex	2	Ö	1	1	1	Ö	PIT 2011, MIN 2022
GOMEZ, Scott	1	0	0	0	Е	0	MTL 2011
GONCHAR, Sergei	1	0	0	0	E	0	PIT 2008
GOODROW, Barclay	1	0	0	0	-1	0	NYR 2024
GORGES, Josh	1	0	0	0	-1	0	BUF 2018
GOSTISBEHERE, Shayne GOURDE, Yanni	3 1	1 1	0 0	1 1	-3 2	4 0	PHI 2017, PHI 2019, PHI 2021 SEA 2024
GRABNER, Michael	2	1	0	1	1	0	NYI 2014, NYR 2018
GRANLUND, Mikael	3	0	1	1	-1	Ö	MIN 2016, NSH 2020, NSH 2022
GRAVES, Ryan	2	0	0	0	Е	0	COL 2020, COL 2021
GREEN, Mike	3	0	3	3	3	4	WSH 2011, WSH 2015, DET 2016
GREENE, Andy	1	0	0	0	E	0	NJD 2014
GREENE, Matt	1	0	0	0	E	0	LAK 2015
GREENING, Colin GREENWAY, Jordan	1	1 0	0 0	1 0	1 -1	2 0	OTT 2014 MIN 2022
GREER, A.J.	1	1	0	1	-1 -1	0	CGY 2023
GRIFFITH, Seth	1	0	Ö	Ö	-3	Ö	BOS 2016
GRIGORENKO, Mikhail	1	0	1	1	1	0	COL 2016
GRIMALDI, Rocco	1	0	0	0	Е	0	NSH 2020
GRYBA, Eric	2	0	1	1	1	4	OTT 2014, EDM 2016
GRZELCYK, Matt	2	0	2	2	3	6	BOS 2019, BOS 2023
GUDAS, Radko GUENTZEL, Jake	1 3	0 0	0 2	0 2	E 1	0 2	PHI 2017 PIT 2017, PIT 2019, PIT 2023
GUNNARSSON, Carl	2	0	0	0	2	0	TOR 2014, STL 2017
GURIANOV, Denis	1	Ő	Ö	Ő	Ē	Ö	DAL 2020
GUSTAFSSON, David	1	0	0	0	Ε	0	WPG 2019
GUSTAFSSON, Erik	4	1	1	2	-1	2	CHI 2019, PHI 2021, WSH 2023, NYR 2024
HAGELIN, Carl	4	1	0	1	E	0	NYR 2012, NYR 2014 (x2), PIT 2017
HAGG, Robert	3	0	1	1	1	4	PHI 2019, PHI 2021, BUF 2022
HAGMAN, Niklas HAGUE, Nicolas	1 2	0 0	0 0	0 0	E -1	0 0	CGY 2011 VGK 2021, VGK 2024
HAINSEY, Ron	2	0	0	0	- I E	0	PIT 2017, TOR 2018
HALL, Adam	1	0	0	0	Ē	0	PIT 2008
HALL, Taylor	1	0	1	1	E	0	BOS 2023

Skater	GP	G	Α	Р	+/-	PIM	Team(s)
HALPERN, Jeff	1	0	0	0	E	0	MTL 2011
HAMHUIS, Dan	2	0	1	1	-1 _	0	VAN 2014, NSH 2020
HAMONIC, Travis HAMRLIK, Roman	1 1	0 0	0 0	0 0	E -1	0 4	CGY 2019 MTL 2011
HANDZUS, Michal	1	0	1	1	1	0	CHI 2014
HANIFIN, Noah	2	Ö	Ö	0	-1	Ö	CGY 2019, CGY 2023
HANNAN, Scott	2	Ö	Ö	Ö	1	Ö	WSH 2011, SJS 2015
HANSEN, Jannik	1	0	1	1	-1	2	VAN 2014
HARPUR, Ben	1	0	0	0	Е	0	NSH 2022
HARTMAN, Ryan	2	1	1	2	Е	4	CHI 2017, MIN 2022
HARTNELL, Scott	2	0	2	2	1	12	PHI 2010, PHI 2012
HATHAWAY, Garnet	2	0	0	0	1	0	WSH 2023, PHI 2024
HAULA, Erik HAVLAT, Martin	2 1	1 1	3 2	4 3	4 E	0 0	MIN 2016, NJD 2024 CHI 2009
HAYDEN, John	1	0	0	0	-1	2	BUF 2022
HAYES, Jimmy	i	0	1	1	Ė	4	BOS 2016
HAYES, Kevin	2	Ö	3	3	1	2	NYR 2018, PHI 2021
HECHT, Jochen	1	0	0	0	-1	0	BUF 2008
HEDMAN, Victor	1	0	1	1	Е	2	TBL 2022
HEINEN, Danton	2	0	1	1	1	0	BOS 2019, PIT 2023
HEISKANEN, Miro	1	0	0	0	1	0	DAL 2020
HELM, Darren	1	1	1	2	3	0	DET 2016
HEMSKY, Ales	1	0	0	0	-2 E	0	EDM 2003
HENDRICKS, Matt HENRIQUE, Adam	1	0 0	0 0	0 0	-3	0 0	WSH 2011 NJD 2014
HERTL, Tomas	1	0	0	0	E	0	SJS 2015
HICKEY, Thomas	1	0	0	Ö	-1	0	NYI 2014
HIGGINS, Chris	1	Ö	Ö	Ö	-2	Ö	VAN 2014
HILLEN, Jack	1	0	1	1	1	0	WSH 2015
HINOSTROZA, Vinnie	3	2	1	3	Е	2	CHI 2016, CHI 2017, BUF 2022
HINTZ, Roope	1	0	1	1	Е	0	DAL 2020
HISCHIER, Nico	1	2	1	3	2	0	NJD 2024
HJALMARSSON, Niklas	4	0	0	0	E	0	CHI 2014, CHI 2015, CHI 2016, CHI 2017
HOFFMAN, Mike HOLDEN, Nick	2 3	0 0	0 0	0 0	E -2	0 2	OTT 2014, OTT 2017
HOLL, Justin	1	0	0	0	- <u>-</u> -1	0	COL 2016, NYR 2018, VGK 2021 TOR 2022
HOLLAND, Peter	1	0	0	0	Ē	0	TOR 2014
HOLLOWAY, Dylan	1	0	0	0	Ē	0	EDM 2023
HOLMSTROM, Simon	1	0	0	0	Е	0	NYI 2024
HOLMSTROM, Tomas	1	0	1	1	1	0	DET 2009
HOLTZ, Alexander	1	0	0	0	E	0	NJD 2024
HORCOFF, Shawn	1	0	0	0	E	0	EDM 2003
HORNQVIST, Patric	2	0	1	1	1	0	PIT 2017, PIT 2019
HORVAT, Bo HOSSA, Marian	1 3	1 0	0 4	1 4	-1 2	0 2	NYI 2024 DET 2009, CHI 2014, CHI 2015
HOWDEN, Brett	1	0	0	0	-1	0	VGK 2024
HUBERDEAU, Jonathan	1	Ö	1	1	-1	Ö	CGY 2023
HUDLER, Jiri	1	2	1	3	3	0	DET 2009
HUDON, Charles	1	0	0	0	Е	0	MTL 2017
HUGHES, Jack	1	0	1	1	E	0	NJD 2024
HUGHES, Luke	1	0	0	0	1	0	NJD 2024
HUNT, Dryden	1 2	0	0	0	-2 -1	0	CGY 2023
HUNWICK, Matt HYMAN, Zach	3	0 2	0 3	0 5	3	0 0	BOS 2010, TOR 2017 TOR 2017, TOR 2018, EDM 2023
IAFALLO, Alex	1	0	2	2	3	0	LAK 2020
IGINLA, Jarome	2	Ö	1	1	-1	Ö	CGY 2011, COL 2016
IRWIN, Matt	3	0	0	0	-2	2	SJS 2015, NSH 2020, WSH 2023
ISBISTER, Brad	1	0	0	0	2	0	EDM 2003
JACKMAN, Tim	2	0	0	0	1	5	CGY 2011, ANA 2014
JAGR, Jaromir	2	0	2	2	1	0	PHI 2012, NJD 2014
JANMARK, Mattias	1	1	1	2	1	0	DAL 2020
JARNKROK, Calle	1 1	0 0	0	0 0	E E	0 0	NSH 2020 CAP 2023
JARVIS, Seth JASKIN, Dmitrij	1	0	0 0	0	E	0	CAR 2023 STL 2017
JEANNOT, Tanner	1	1	0	1	E	2	NSH 2022
JENSEN, Nick	2	0	0	Ö	-4	2	DET 2017, WSH 2023
JERABEK, Jakub	1	0	0	0	-1	0	MTL 2017

Skater	GP	G	Α	Р	+/-	PIM	Team(s)
JOHANSEN, Ryan	2	0	1	1	-1	9	NSH 2020, NSH 2022
JOHANSSON, Marcus	3	0	1	1	1	0	WSH 2011, WSH 2015, WSH 2023
JOHNSON, Erik	2	0	0	0	E	0	COL 2016, COL 2020
JOHNSON, Jack	1	0	0	0	1	2	PIT 2019
JOKIHARJU, Henri	1	0	0	0	E	2	BUF 2022
JOKINEN, Jussi	1 1	0 0	0 1	0 1	1 E	0 0	PIT 2014 CGY 2011
JOKINEN, Olli JOSEFSON, Jacob	2	0	0	0	1	2	NJD 2014, BUF 2018
JOSEPH, Mathieu	1	0	0	0	E	2	TBL 2022
JOSEPH, Pierre-Olivier	1	Ŏ	Ŏ	Ŏ	Ē	2	PIT 2023
JOSI, Roman	2	0	2	2	Ε	2	NSH 2020, NSH 2022
JOST, Tyson	2	0	0	0	Е	2	COL 2020, COL 2021
JUNEAU, Joe	1	0	0	0	-1	0	MTL 2003
JURCO, Tomas	1	0	0	0	-1	0	DET 2016
KADRI, Nazem	5	2	0	2	-2	2	TOR 2014, TOR 2017, TOR 2018, COL 2021, CGY 2023
KAHUN, Dominik	1	1	0	1	1	0	CHI 2019
KAKKO, Kaapo	1 1	0 0	1 0	1 0	E E	0 0	NYR 2024 BUF 2008
KALININ, Dmitri KAMENEV, Vladislav	1	0	0	0	E	0	COL 2020
KAMPF, David	2	0	1	1	E	0	CHI 2019, TOR 2022
KANE, Evander	2	1	2	3	4	4	BUF 2018, EDM 2023
KANE, Patrick	6	1	2	3	-4	2	CHI 2009, CHI 2014, CHI 2015, CHI 2016, CHI 2017, CHI 2019
KAPANEN, Kasperi	2	1	0	1	Ė	0	TOR 2018, PIT 2023
KAPRIZOV, Kirili	1	1	2	3	1	0	MIN 2022
KARLSSON, Erik	2	1	1	2	2	0	OTT 2014, OTT 2017
KARLSSON, Melker	1	0	0	0	-1	0	SJS 2015
KARLSSON, William	2	0	0	0	-2	0	VGK 2021, VGK 2024
KARTYE, Tye	1	0	1	1	1_	0	SEA 2024
KASE, Ondrej	1	1	0	1	E	0	TOR 2022
KASSIAN, Zack	2	2 1	1	3	3 -4	2	VAN 2014, EDM 2016
KEITH, Duncan KEMPE, Adrian	6 1	0	2 0	3 0	- 4 -1	4 0	CHI 2009, CHI 2014, CHI 2015, CHI 2016, CHI 2017, CHI 2019 LAK 2020
KEMPNY, Michal	2	1	0	1	1	0	CHI 2017, WSH 2018
KENNEDY, Tyler	3	Ö	Ö	0	-2	0	PIT 2008, PIT 2011, SJS 2015
KERFOOT, Alexander	1	Ö	1	1	1	Ö	TOR 2022
KERO, Tanner	1	0	0	0	Ε	0	CHI 2017
KESLER, Ryan	1	0	0	0	-1	0	VAN 2014
KESSEL, Phil	3	0	2	2	3	0	TOR 2014, PIT 2017, PIT 2019
KHOKHLACHEV, Alex	1	0	0	0	-1	0	BOS 2016
KILGER, Chad	1	0	0	0	-1	2	MTL 2003
KILLORN, Alex	1	0	1	1	1	0	TBL 2022
KINDL, Jakub KING, Dwight	1	0 0	0 0	0 0	-1 -2	2	DET 2014 LAK 2014, LAK 2015
KING, Dwight KLEFBOM, Oscar	2 1	0	0	0	- <u>-</u> 1	0 0	EDM 2016
KLEIN, Kevin	2	0	0	0	Ė	0	NYR 2014 (x2)
KLINGBERG, John	1	Ö	2	2	1	0	DAL 2020
KNUBLE, Mike	1	1	0	1	Ē	2	WSH 2011
KOIVU, Mikko	1	0	0	0	1	2	MIN 2016
KOIVU, Saku	2	0	0	0	1	0	MTL 2003, ANA 2014
KOLESAR, Keegan	2	0	0	0	Е	0	VGK 2021, VGK 2024
KOMAROV, Leo	2	1	0	1	1	0	TOR 2017, TOR 2018
KONECNY, Travis	2	0	2	2	-2	2	PHI 2019, PHI 2024
KOPITAR, Anze	3	0	2	2	4	0	LAK 2014, LAK 2015, LAK 2020
KOSTIN, Klim	1	0 0	0 0	0 0	1 E	0	STL 2022
KOSTITSYN, Andrei KOSTOPOULOS, Tom	1	0	0	0	E	0 0	MTL 2011 CGY 2011
KOTALIK, Ales	1	0	0	0	1	0	BUF 2008
KOTKANIEMI, Jesperi	1	1	1	2	2	2	CAR 2023
KREBS, Peyton	1	2	0	2	4	0	BUF 2022
KREIDER, Chris	3	1	0	1	1	2	NYR 2014 (x2), NYR 2024
KREJCI, David	3	0	3	3	1	2	BOS 2010, BOS 2019, BOS 2023
KRONWALL, Niklas	4	0	2	2	E	0	DET 2009, DET 2014, DET 2016, DET 2017
KRUG, Torey	3	1	1	2	E	4	BOS 2016, BOS 2019, STL 2022
KRUGER, Marcus	3	0	0	0	-2	2	CHI 2014, CHI 2015, CHI 2019
KUCHEROV, Nikita	1	1	1	2	E	0	TBL 2022
KUHNHACKL, Tom	1	0 1	1 0	1 1	1	0 0	PIT 2017
KULAK, Brett	1	ı	U	ı	2	U	EDM 2023

Skater	GP	G	Α	Р	+/-	PIM	Team(s)
KULEMIN, Nikolay	1	0	0	0	Е	0	TOR 2014
KULIKOV, Dmitry	2	0	0	0	-1	2	WPG 2019, MIN 2022
KUNIN, Luke	1	0	0	0	Е	0	NSH 2022
KUNITZ, Chris	3	0	0	0	-2	4	PIT 2011, PIT 2014, PIT 2017
KURALY, Sean	2	1	0	1	E	2	BOS 2019, BOS 2021
KUZNETSOV, Evgeny	3	1	2	3	Е	2	WSH 2015, WSH 2018, WSH 2023
KYLINGTON, Oliver	1	0	0	0	Е	0	CGY 2019
KYROU, Jordan	1	2	2	4	1	0	STL 2022
LADD, Andrew	1	0	0	0	-1	0	CHI 2009
LAFRENIERE, Alexis	1	0	2	2	E	2	NYR 2024
LAICH, Brooks	2	0	0	0	E	2	WSH 2011, WSH 2015
LAINE, Patrik	2 1	0 0	1 0	1	-2 1	0	WPG 2016, WPG 2019
LANDER, Anton LANDESKOG, Gabriel	3	0	2	0 2	-2	0 4	EDM 2016 COL 2016, COL 2020, COL 2021
LANGDON, Darren	1	0	0	0	E	0	MTL 2003
LAPERRIERE, Ian	1	0	0	0	Ē	0	PHI 2010
LARAQUE, Georges	2	0	0	0	Ē	0	EDM 2003, PIT 2008
LARKIN, Dylan	2	1	0	1	-1	Ö	DET 2016, DET 2017
LARSSON, Adam	2	0	1	1	3	2	EDM 2016, SEA 2024
LARSSON, Johan	1	0	0	0	Ē	0	BUF 2018
LASHOFF, Brian	1	Ō	0	Ö	Ē	Ō	DET 2014
LATTA, Michael	1	0	0	0	Ε	0	WSH 2015
LAUGHTON, Scott	2	0	1	1	-2	2	PHI 2019, PHI 2024
LAUZON, Jeremy	1	0	0	0	1	0	BOS 2021
LAZAR, Curtis	1	0	2	2	2	0	NJD 2024
LEBDA, Brett	1	1	0	1	1	2	DET 2009
LEDDY, Nick	1	0	1	1	3	0	CHI 2014
LEE, Anders	1	1	0	1	-1	2	NYI 2024
LEHTERA, Jori	1	0	1	1	2	0	STL 2017
LETANG, Kris	3	0	2	2	2	2	PIT 2008, PIT 2011, PIT 2019
LETESTU, Mark	2	1	0	1	1_	0	PIT 2011, EDM 2016
LEWIS, Trevor	3	0	0	0	E	0	LAK 2014, LAK 2015, LAK 2020
LIDSTROM, Nicklas	1	0	0	0	2	0	DET 2009
LILJA, Andreas	2	0	0	0	-2	2	DET 2009, PHI 2012
LILJEGREN, Timothy	1 1	0	0 1	0 1	E E	2	TOR 2022
LINDBLOM, Oskar LINDELL, Esa	1	0 0	1	1	1	0 0	PHI 2019 DAL 2020
LINDEREN, Ryan	1	0	1	1	Ė	0	NYR 2024
LINDHOLM, Elias	2	1	Ö	1	-1	0	CGY 2019, CGY 2023
LINDHOLM, Hampus	2	Ö	0	0	1	4	ANA 2014, BOS 2023
LITTLE, Bryan	1	1	0	1	1	Ö	WPG 2019
LIZOTTE, Blake	1	0	Ö	0	Ė	2	LAK 2020
LOVEJOY, Ben	1	Ō	Ō	Ō	1	0	ANA 2014
LOWRY, Adam	2	0	0	0	-1	2	WPG 2016, WPG 2019
LUCIC, Milan	2	0	0	0	Ε	2	EDM 2016, CGY 2019
LUFF, Matt	1	0	0	0	-1	0	NSH 2022
LUPUL, Joffrey	1	0	0	0	-1	2	TOR 2014
LYDMAN, Toni	1	0	0	0	Е	0	BUF 2008
LYUBUSHKIN, Ilya	1	0	0	0	E	2	TOR 2022
MAATTA, Olli	1	0	0	0	E	0	PIT 2014
MacARTHUR, Clarke	1	1	1	2	1	0	OTT 2014
MacDERMID, Kurtis	1	0	0	0	-1	0	LAK 2020
MacDONALD, Andrew	3	0	1	1	-1	0	NYI 2014, PHI 2017, PHI 2019
MacKINNON, Nathan	3 1	2	3 0	5	1	0	COL 2016, COL 2020, COL 2021
MAIR, Adam MAKAR, Cale	2	0 0	0	0 0	E -1	0 2	BUF 2008 COL 2020, COL 2021
MALKIN, Evgeni	6	2	1	3	3	4	PIT 2008, PIT 2011, PIT 2014, PIT 2017, PIT 2019, PIT 2023
MALONE, Ryan	1	0	0	0	-1	0	PIT 2008, PIT 2011, PIT 2014, PIT 2017, PIT 2019, PIT 2023
MALTBY, Kirk	1	0	0	0	Ė	0	DET 2009
MANGIAPANE, Andrew	2	0	0	0	-3	0	CGY 2019, CGY 2023
MANNING, Brandon	1	0	0	0	Ë	2	PHI 2017
MANTHA, Anthony	2	2	1	3	Ē	7	DET 2017, WSH 2023
MARA, Paul	1	0	Ö	Ő	Ē	0	MTL 2011
MARCHAND, Brad	3	1	3	4	5	0	BOS 2019, BOS 2021, BOS 2023
MARCHENKO, Alexey	1	0	0	0	-1	0	DET 2016
MARCHESSAULT, Jonathan	2	0	1	1	Е	0	VGK 2021, VGK 2024
MARINO, John	1	0	2	2	Е	0	NJD 2024

Skater	GP	G	Α	Р	+/-	PIM	Team(s)
MARKOV, Andrei	2	0	0	0	E	0	MTL 2003, MTL 2016
MARLEAU, Patrick	2	Ö	1	1	-2	Ő	SJS 2015, TOR 2018
MARNER, Mitch	3	1	0	1	-4	Ö	TOR 2017, TOR 2018, TOR 2022
MAROON, Patrick	3	0	0	0	Ē	7	ANA 2014, EDM 2016, TBL 2022
MARTIN, Matt	3	0	0	0	Е	10	NYI 2014, TOR 2017, NYI 2024
MARTIN, Paul	1	0	0	0	-1	2	PIT 2011
MARTINEZ, Alec	4	1	0	1	E	0	LAK 2014, LAK 2020, VGK 2021, VGK 2024
MARTINOOK, Jordan	1	0	1	1	Е	5	CAR 2023
MARTINSEN, Andreas	1	0	0	0	-1	0	CHI 2019
MASHINTER, Brandon	1	0	0	0	-1	0	CHI 2016
MATTHEWS, Auston	2	3	0	3	-2	2	TOR 2017, TOR 2022
MATTHIAS, Shawn	2	0	0	0	-2	0	COL 2016, WPG 2016
MAYFIELD, Scott	1	0	1	1	Е	6	NYI 2024
McAVOY, Charlie	2	1	0	1	2	0	BOS 2021, BOS 2023
McBAIN, Jamie	1	0	0	0	E	0	LAK 2015
McCABE, Jake	1	0	0	0	-1	0	BUF 2018
McCANN, Jared	2	0	0	0	E	0	PIT 2019, SEA 2024
McCARRON, Michael	1	0	0	0	-1	5	NSH 2022
McCLEMENT, Jay	1 2	0	0 2	0 2	E	2 2	TOR 2014
McDAVID, Connor McDONAGH, Ryan	5	0 0	0	0	3 1	6	EDM 2016, EDM 2023
McDONAGH, Ryah McDONALD, Colin	1	0	0	0	Ė	0	NYR 2012, NYR 2014 (x2), NYR 2018, TBL 2022 NYI 2014
McGINN, Brock	1	0	0	0	E	0	PIT 2023
McLEOD, Cody	1	0	0	0	-1	4	COL 2016
McLEOD, Cody McLEOD, Ryan	1	0	0	0	Ē	0	EDM 2023
McNABB, Brayden	2	0	0	0	-1	2	LAK 2015, VGK 2024
McQUAID, Adam	1	1	0	1	Ė	2	BOS 2016
MEIER, Timo	i	Ö	1	1	1	0	NJD 2024
MERCER, Dawson	1	Ö	0	0	Ė	Ö	NJD 2024
MERRILL, Jon	1	Ö	Ö	Ö	-1	Ö	MIN 2022
MESZAROS, Andrej	1	0	0	0	-1	0	PHI 2012
METHOT, Marc	1	0	0	0	-1	0	OTT 2014
MICHALEK, Milan	1	0	1	1	Е	0	OTT 2014
MICHALEK, Zbynek	1	0	0	0	-1	0	PIT 2011
MIKHEYEV, Ilya	1	0	0	0	-1	10	TOR 2022
MIKKOLA, Niko	1	0	0	0	1	2	STL 2022
MILANO, Sonny	1	0	1	1	E	0	WSH 2023
MILLER, Colin	1	0	0	0	3	4	NJD 2024
MILLER, Drew	2	0	0	0	-1	0	DET 2014, DET 2017
MILLER, J.T.	1	1	1	2	1_	0	NYR 2018
MILLER, K'Andre	1	0	0	0	E	0	NYR 2024
MILLER, Kevan	2	0	0	0	-2	2	BOS 2016, BOS 2019
MITCHELL, John	2	0	2	2	1	0	NYR 2012, COL 2016
MITCHELL, Torrey MITCHELL, Willie	1	0	0	0	2	0	MTL 2016
MITTELSTADT, Casey	1	0 0	0 0	0 0	-1 -1	0 0	LAK 2014 BUF 2022
MOEN, Travis	1	0	0	0	E	0	MTL 2011
MONAHAN, Sean	1	0	1	1	E	4	CGY 2019
MOORE, Dominic	3	1	2	3	Ē	2	NYR 2014 (x2), TOR 2018
MOORE, John	4	0	3	3	1	0	NYR 2014 (x2), BOS 2019, BOS 2021
MOORE, Trevor	1	Ö	Ö	Ö	Ė	Ö	LAK 2020
MOREAU, Ethan	1	Ö	Ö	Ö	-1	Ö	EDM 2003
MORIN, Samuel	1	Ö	Ö	0	-1	Ö	PHI 2021
MORRIS, Derek	1	0	1	1	Е	0	BOS 2010
MORRISON, Brendan	1	0	2	2	1	0	CGY 2011
MORRISSEY, Josh	2	1	0	1	-1	0	WPG 2016, WPG 2019
MORROW, Joe	1	0	0	0	-3	0	BOS 2016
MOSS, David	1	0	0	0	Е	0	CGY 2011
MOTTE, Tyler	1	0	0	0	-1	0	CHI 2017
MURPHY, Connor	1	0	0	0	1	0	CHI 2019
MUZZIN, Jake	2	0	1	1	Е	2	LAK 2014, LAK 2015
MYERS, Philippe	3	0	0	0	-2	2	PHI 2019, PHI 2021, NSH 2022
MYERS, Tyler	1	0	0	0	E	2	WPG 2016
NASH, Rick	3	1	0	1	E	2	NYR 2014 (x2), NYR 2018
NEAL, James	1	1	0	1	1	0	PIT 2014
NECAS, Martin	1	1	2	3	2	0	CAR 2023
NEIL, Chris	1	0	1	1	1	4	OTT 2014

Skater	GP	G	Α	Р	+/-	PIM	Team(s)
NELSON, Brock	2	2	1	3	2	0	NYI 2014, NYI 2024
NEMEC, Simon	1	0	0	0	E	2	NJD 2024
NICHUSHKIN, Valeri	2	0	0	0	Е	0	COL 2020, COL 2021
NIEDERREITER, Nino	1	1	1	2	3	0	MIN 2016
NIELSEN, Frans	2	0	0	0	-2	0	NYI 2014, DET 2017
NIETO, Matt	2	0	0	0	E	0	SJS 2015, COL 2020
NIEVES, Boo	1 3	0 0	1 0	1	1	0	NYR 2018
NISKANEN, Matt	ა 1	0	0	0 0	3 E	4 0	PIT 2014, WSH 2015, WSH 2018 CAR 2023
NOESEN, Stefan NOLAN, Jordan	3	0	0	0	1	0	LAK 2014, LAK 2015, BUF 2018
NORDSTROM, Joakim	1	0	0	0	Ė	0	BOS 2019
NOSEK, Tomas	2	Ö	0	0	Ē	0	BOS 2023, NJD 2024
NUGENT-HOPKINS, Ryan	2	Ő	2	2	3	2	EDM 2016, EDM 2023
NURSE, Darnell	2	1	0	1	3	4	EDM 2016, EDM 2023
NYLANDER, William	3	0	2	2	Ε	2	TOR 2017, TOR 2018, TOR 2022
NYQUIST, Gustav	3	1	1	2	2	0	DET 2014, DET 2016, DET 2017
ODUYA, Johnny	3	0	0	0	1	4	CHI 2014, CHI 2015, OTT 2017
OKPOSO, Kyle	3	0	3	3	Е	4	NYI 2014, BUF 2018, BUF 2022
OLEKSIAK, Jamie	2	0	0	0	1	0	DAL 2020, SEA 2024
OLOFSSON, Victor	1	0	0	0	-1	0	BUF 2022
O'REILLY, Ryan	2	0	2	2	1	0	BUF 2018, STL 2022
ORLOV, Dmitry	2	0	1	1	-1	2	WSH 2018, WSH 2023
ORPIK, Brooks	5	0	0	0	-3	0	PIT 2008, PIT 2011, PIT 2014, WSH 2015, WSH 2018
ORR, Colton	1	0	0	0	E	0	TOR 2014
OSHIE, T.J.	2	0	0	0	-1	0	WSH 2018, WSH 2023 DET 2017
OTT, Steve	1 1	0	0 1	0 1	E E	5 0	DET 2017 DET 2017
OUELLET, Xavier OVECHKIN, Alex	3	0 2	1	3	E	0	WSH 2011, WSH 2015, WSH 2018
PACHAL, Brayden	1	0	0	0	E	0	VGK 2024
PACIORETTY, Max	4	1	1	2	-3	2	MTL 2011, MTL 2016, MTL 2017, VGK 2021
PAETSCH, Nathan	1	Ö	0	0	Ĕ	0	BUF 2008
PAGEAU, Jean-Gabriel	2	1	Ö	1	2	Ö	OTT 2017, NYI 2024
PAILLE, Daniel	2	0	1	1	1	Ö	BUF 2008, BOS 2010
PALAT, Ondrej	2	0	2	2	2	2	TBL 2022, NJD 2024
PALMIERI, Kyle	2	0	1	1	1	4	ANA 2014, NYI 2024
PANARIN, Artemi	3	1	3	4	-2	2	CHI 2016, CHI 2017, NYR 2024
PANIK, Richard	2	0	0	0	-2	0	CHI 2016, CHI 2017
PARAYKO, Colton	2	0	0	0	E	2	STL 2017, STL 2022
PARISE, Zach	1	0	0	0	E	2	MIN 2016
PASTRNAK, David	3	4	1	5	5	2	BOS 2019, BOS 2021, BOS 2023
PATRICK, Nolan	2	0	1	1	E	0	PHI 2019, PHI 2021
PAVELSKI, Joe	2	0	0	0	2	0	SJS 2015, DAL 2020
PEARSON, Tanner PELECH, Adam	1 1	0 0	0 1	0 1	E E	0 0	PIT 2019 NYI 2024
PENNER, Dustin	1	0	0	0	1	0	ANA 2014
PERLINI, Brendan	1	1	0	1	Ė	0	CHI 2019
PERREAULT, Mathieu	3	0	0	0	-1	2	WSH 2011, WPG 2016, WPG 2019
PERREAULT, Yanic	1	2	Ö	2	1	0	MTL 2003
PERRON, David	2	1	0	1	-1	0	STL 2017, STL 2022
PERRY, Corey	3	1	0	1	1	15	ANA 2014, DAL 2020, TBL 2022
PERUNOVICH, Scott	1	0	0	0	E	0	STL 2022
PESCE, Brett	1	0	0	0	Е	0	CAR 2023
PETERS, Andrew	1	0	0	0	Е	0	BUF 2008
PETRY, Jeff	2	0	0	0	-3	0	MTL 2016, MTL 2017
PETTERSSON, Marcus	2	0	0	0	-1	0	PIT 2019, PIT 2023
PHANEUF, Dion	2	0	2	2	3	2	TOR 2014, OTT 2017
PHILLIPS, Chris	1	0	0 1	0	2 -2	2	OTT 2014
PIETRANGELO, Alex	3 1	0 0	1	1 1	- <u>-</u> 1	4	STL 2017, VGK 2021, VGK 2024 WPG 2019
PIONK, Neal PISANI, Fernando	1	0	0	0	-1	0 0	EDM 2003
PITLICK, Rem	1	1	0	1	1	2	MIN 2022
PITLICK, Tyler	1	0	0	Ö	Ė	0	EDM 2016
PLEKANEC, Tomas	4	0	2	2	1	2	MTL 2011, MTL 2016, MTL 2017, TOR 2018
POEHLING, Ryan	1	Ö	0	0	1	0	PHI 2024
POINT, Brayden	1	1	Ö	1	Ė	Ö	TBL 2022
POLAK, Roman	3	0	1	1	Е	0	TOR 2017, TOR 2018, DAL 2020
POMINVILLE, Jason	3	1	2	3	Е	0	BUF 2008, MIN 2016, BUF 2018

Skater	GP	G	Α	Р	+/-	PIM	Team(s)
POOLMAN, Tucker	1	0	0	0	Ε	0	WPG 2019
POSTMA, Paul	1	0	0	0	Е	0	WPG 2016
POULIOT, Benoit	5	1	2	3	2	0	MTL 2011, NYR 2014 (x2), EDM 2016, BUF 2018
POWE, Darroll	1	0	0	0	Ē	0	PHI 2010
PRONGER, Chris	1	0	0	0	E	0	PHI 2010
PROVOROV, Ivan	3 1	0 0	1 2	1 2	-4 2	2 0	PHI 2017, PHI 2019, PHI 2021 NYR 2012
PRUST, Brandon PULJUJARVI, Jesse	1	0	0	0	E	0	EDM 2016
PULOCK, Ryan	1	0	0	0	Ē	0	NYI 2024
PYATT, Taylor	1	Ö	Ö	Ö	-3	Ö	PIT 2014
PYATT, Tom	1	0	1	1	1	0	OTT 2017
PYSYK, Mark	1	0	0	0	1	0	BUF 2022
QUINCEY, Kyle	2	0	0	0	1	0	DET 2014, DET 2016
QUINE, Alan	1	0	0	0	E	0	CGY 2019
QUINTAL, Stephane	1	0	0	0	-2	0	MTL 2003
RADDYSH, Taylor	1	0	0	0	E E	0	TBL 2022
RADULOV, Alexander RAFALSKI, Brian	1	1 1	0 2	1 3	2	0 0	DAL 2020 DET 2009
RAFFL, Michael	3	Ó	0	0	-4	0	PHI 2017, PHI 2019, PHI 2021
RAKELL, Rickard	1	0	0	0	-1	0	PIT 2023
RANGER, Paul	1	Ö	Ö	Ö	-1	Ö	TOR 2014
RANTANÉN, Mikko	2	0	3	3	Е	0	COL 2020, COL 2021
RASK, Victor	1	0	1	1	E	0	MIN 2022
RASMUSSEN, Dennis	2	0	0	0	E	0	CHI 2016, CHI 2017
RAYMOND, Mason	1	0	0	0	-1	0	TOR 2014
READ, Matt	2	0	0	0	-1 -	0	PHI 2012, PHI 2017
REAVES, Ryan	2	0	0	0	E	2	STL 2017, VGK 2021
RECCHI, Mark	1	1	0	1	E	0	BOS 2010
REGEHR, Robyn REGIN, Peter	3 1	0 0	0 0	0 0	-1 E	2 0	CGY 2011, LAK 2014, LAK 2015 NYI 2014
REILLY, Mike	2	0	2	2	E	0	MIN 2016, NYI 2024
REINHART, Sam	1	1	0	1	-1	0	BUF 2018
REMPE, Matt	1	Ö	Ö	0	Ė	5	NYR 2024
RIBEIRO, Mike	1	0	1	1	1	0	MTL 2003
RICHARDS, Brad	5	2	0	2	Е	4	NYR 2012, NYR 2014 (x2), CHI 2015, DET 2016
RICHARDS, Mike	2	0	0	0	-3	0	PHI 2010, LAK 2014
RICHARDSON, Brad	1	0	0	0	E	2	VAN 2014
RIEDER, Tobias	1	0	0	0	E	0	CGY 2019
RIELLY, Morgan	4 1	0	1	1	-4	0	TOR 2014, TOR 2017, TOR 2018, TOR 2022
RINALDO, Zac RISTOLAINEN, Rasmus	1	0 1	0 1	0 2	-3 1	0 0	BOS 2016 BUF 2018
RITCHIE, Nick	1	1	1	2	2	0	BOS 2021
RIVET, Craig	1	Ö	1	1	1	Ö	MTL 2003
RODRÍGUES, Evan	1	0	0	0	-1	0	BUF 2018
ROMANOV, Alexander	1	1	0	1	Е	2	NYI 2024
ROSLOVIC, Jack	1	0	0	0	E	0	WPG 2019
ROY, Derek	1	0	0	0	E	0	BUF 2008
ROY, Matt	1	0	0	0	1	0	LAK 2020
ROY, Nicolas	2 3	0 0	0 1	0 1	-2 2	0 17	VGK 2021, VGK 2024 CHI 2014, CHI 2015, CHI 2016
ROZSIVAL, Michal RUHWEDEL, Chad	3	1	0	1	-2	0	PIT 2017, PIT 2019, PIT 2023
RUNDBLAD. David	1	Ó	0	Ó	E	0	CHI 2015
RUPP, Mike	2	2	0	2	2	5	PIT 2011, NYR 2012
RUSSELL, Kris	1	0	Ö	0	1	Ö	EDM 2016
RUST, Bryan	2	0	0	0	-3	0	PIT 2019, PIT 2023
RUTTA, Jan	2	0	0	0	Е	0	TBL 2022, PIT 2023
RUUTU, Jarkko	1	0	0	0	E	0	PIT 2008
RYAN, Bobby	2	1	0	1	1_	0	OTT 2014, OTT 2017
RYAN, Derek	2	0	1	1	E	0	CGY 2019, EDM 2023
RYAN, Joakim	1	0	1	1	2	0	LAK 2020
RYAN, Michael RYDER, Michael	3	0 0	0 1	0 1	E -2	0 0	BUF 2008 MTL 2003, BOS 2010, NJD 2014
SAAD, Brandon	ა <u>5</u>	1	1	2	- <u>2</u> 6	2 2	CHI 2014, CHI 2015, CHI 2019, COL 2021, STL 2022
SALVADOR, Bryce	1	Ó	ó	0	-3	0	NJD 2014
SAMUELSSON, Mattias	1	0	1	1	2	0	BUF 2022
SAMUELSSON, Mikael	1	1	0	1	Ē	0	DET 2009
SANDIN, Rasmus	1	0	0	0	-1	0	TOR 2022

Skater	GP	G	Α	Р	+/-	PIM	Team(s)
SANHEIM, Travis	3	0	1	1	-7 -	0	PHI 2019, PHI 2021, PHI 2024
SARICH, Cory	1	Ö	1	1	2	Ö	CGY 2011
SAVARD, Marc	1	Ō	0	0	-1	0	BOS 2010
SCANDELLA, Marco	3	0	2	2	2	0	MIN 2016, BUF 2018, STL 2022
SCHEIFELE, Mark	2	0	1	1	-2	0	WPG 2016, WPG 2019
SCHENN, Brayden	2	1	1	2	E	0	PHI 2012, PHI 2017
SCHLEMKO, David	1	0	0	0	-2	0	MTL 2017
SCHNEIDER, Braden	1	0	0	0	Ε	0	NYR 2024
SCHULTZ, Jeff	1	0	0	0	1	0	WSH 2011
SCHULTZ, Justin	3	1	0	1	1	0	PIT 2017, PIT 2019, SEA 2024
SCHWARTZ, Jaden	1	0	0	0	1	0	STL 2017
SCOTT, John	1	0	0	0	E	0	SJS 2015
SCUDERI, Rob	2	0	0	0	-3	0	PIT 2008, PIT 2014
SEABROOK, Brent SEDIN, Daniel	6 1	0 0	1 0	1 0	-9 E	2 0	CHI 2009, CHI 2014, CHI 2015, CHI 2016, CHI 2017, CHI 2019 VAN 2014
SEDIN, Daniel SEDIN, Henrik	1	0	0	0	-1	0	VAN 2014 VAN 2014
SEELER, Nick	1	1	0	1	Ė	2	PHI 2024
SEGUIN, Tyler	1	Ö	Ö	Ö	Ē	2	DAL 2020
SEIDENBERG, Dennis	1	Ö	Ö	Ö	-1	0	BOS 2016
SEKERA, Andrej	2	1	0	1	3	2	EDM 2016, DAL 2020
SELANNE, Teemu	1	0	1	1	1	0	ANA 2014
SEMIN, Alexander	1	0	0	0	-1	0	WSH 2011
SERGACHEV, Mikhail	1	0	0	0	Е	0	TBL 2022
SESTITO, Tom	1	0	0	0	-1	2	VAN 2014
SHARANGOVICH, Yegor	1	0	0	0	-1	0	CGY 2023
SHARP, Patrick	3	2	2	4	3	0	CHI 2009, CHI 2014, CHI 2015
SHATTENKIRK, Kevin	2	0	1	1	2	0	STL 2017, NYR 2018
SHAW, Andrew	4	0	0	0	-2	4	CHI 2014, CHI 2015, CHI 2016, MTL 2017
SHEAHAN, Riley	2	0	1	1	2	0	DET 2016, DET 2017
SHEARY, Conor	1	0	0	0	E	0	WSH 2023
SHEPPARD, James	1	0 0	0 0	0 0	E E	0 0	SJS 2015
SHORE, Nicholas SIKURA, Dylan	1	0	1	1	1	0	LAK 2015 CHI 2019
SIMMONDS, Wayne	4	0	Ö	Ö	Ė	4	PHI 2012, PHI 2017, PHI 2019, TOR 2022
SISSONS, Colton	1	Ö	1	1	Ē	Ö	NSH 2022
SKILLE, Jack	1	Ö	0	0	-1	Ö	COL 2016
SKINNER, Jeff	1	0	0	0	Е	0	BUF 2022
SKJEI, Brady	2	0	0	0	1	2	NYR 2018, CAR 2023
SLAVIN, Jaccob	1	0	0	0	Е	0	CAR 2023
SMITH, Ben	2	0	0	0	-1	0	CHI 2014, CHI 2015
SMITH, Brendan	4	1	2	3	8	4	DET 2014, DET 2017, NYR 2018, NJD 2024
SMITH, Craig	3	0	2	2	1	0	NSH 2020, BOS 2021, BOS 2023
SMITH, Jason	1	0	0	0	1	0	EDM 2003
SMITH, Reilly	1	0	0	0	E	0	VGK 2021
SMITH, Ty	1	0	0	0 1	E	0	PIT 2023
SMITH, Zack SMITH-PELLY, Devante	2	0 0	1 0	0	2 E	0 0	OTT 2014, OTT 2017 WSH 2018
SMYTH, Ryan	1	0	0	0	E	2	EDM 2003
SOBOTKA, Vladimir	1	0	0	0	Ē	0	BOS 2010
SODERBERG, Carl	1	Õ	Ö	Ö	-1	Ö	COL 2016
SOLOVYOV, Ilya	1	0	0	0	-3	0	CGY 2023
SOSHNIKOV, Nikita	1	0	0	0	Е	0	TOR 2017
SOURAY, Sheldon	1	0	1	1	-1	0	MTL 2003
SPACEK, Jaroslav	1	0	0	0	Ε	0	BUF 2008
SPEZZA, Jason	2	0	1	1	-1	0	OTT 2014, TOR 2022
SPOONER, Ryan	1	0	1	1	Е	0	BOS 2016
SPURGEON, Jared	1	0	0	0	3	0	MIN 2016
STAAL, Jordan	3	0	0	0	-2	0	PIT 2008, PIT 2011, CAR 2023
STAAL, Marc	5	1	1	2	6	0	NYR 2012, NYR 2014 (x2), NYR 2018, PHI 2024
STAFFORD, Drew	1 2	0 1	0 2	0 3	-1 2	0 0	WPG 2016 FDM 2003 CGV 2011
STAIOS, Steve STAJAN, Matt	∠ 1	0	0	0	2 1	0	EDM 2003, CGY 2011 CGY 2011
STAMKOS, Steven	1	1	2	3	1	0	TBL 2022
STANTON, Ryan	1	0	0	0	Ė	2	VAN 2014
STASTNY, Paul	2	1	0	1	1	0	STL 2017, CAR 2023
STECKEL, David	1	Ö	Ö	Ö	Ė	Ö	WSH 2011
STEEN, Alexander	1	1	1	2	1	Ö	STL 2017

Skater	GP	G	Α	Р	+/-	PIM	Team(s)
STEPAN, Derek	4	1	1	2	2	0	NYR 2012, NYR 2014 (x2), CAR 2023
STEPHENSON, Chandler	3	0	1	1	1	2	WSH 2018, VGK 2021, VGK 2024
STOLL, Jarret	4	1	2	3	1	0	EDM 2003, LAK 2014, LAK 2015, MIN 2016
STONE, Mark	3	0	1	1	1	4	OTT 2017, VGK 2021, VGK 2024
STRAIT, Brian	1	0	0	0	-1	0	NYI 2014
STRALMAN, Anton	3	0	2	2	5	0	NYR 2012, NYR 2014 (x2)
STREIT, Mark	1	0	0	0	-2	0	PHI 2017
STROME, Dylan	2	0	0	0	-3	0	CHI 2019, WSH 2023
STUART, Brad	1	0	0	0	1	0	DET 2009
STUDNICKA, Jack	1	0	1	1	1	0	BOS 2021
STURM, Marco	1	1	0	1	E	0	BOS 2010
STURM, Nico	1	0	0 1	0 1	-2	2	MIN 2022
SUBBAN, P.K. SUNDQVIST, Oskar	2 1	0 <i>0</i>	0	0	1 -1	2 <mark>0</mark>	MTL 2011, MTL 2016
SUNDSTROM, Niklas	1	0	1	1	E	0	STL 2022 MTL 2003
SUSHKO, Maksim	1	0	Ó	Ó	-1	0	PHI 2021
SUTER, Ryan	1	0	0	0	3	0	MIN 2016
SUTTER, Brandon	1	Ŏ	Ŏ	Ŏ	-1	Ŏ	PIT 2014
SVECHNIKOV, Andrei	1	Ö	Ö	Ö	Ė	Ö	CAR 2023
SVEDBERG, Viktor	1	Ö	Ö	Ö	-1	Ö	CHI 2016
SYDOR, Darryl	1	Ö	Ö	Ö	Ē	Ö	PIT 2008
SYKORA, Petr	1	0	0	0	Е	0	PIT 2008
SYVRET, Danny	1	1	0	1	1	0	PHI 2010
TAFFE, Jeff	1	0	0	0	E	0	PIT 2008
TALBOT, Max	3	0	1	1	-4	6	PIT 2011, PHI 2012, BOS 2016
TALLINDER, Henrik	1	0	0	0	Е	0	BUF 2008
TANEV, Brandon	2	0	0	0	Е	0	WPG 2016, SEA 2024
TANEV, Chris	2	0	0	0	-3	0	VAN 2014, CGY 2023
TANGUAY, Alex	2	2	1	3	1	0	CGY 2011, COL 2016
TARASENKO, Vladimir	2	3	0	3	3	0	STL 2017, STL 2022
TATAR, Tomas	4	1	3	4	4	0	DET 2014, DET 2016, DET 2017, SEA 2024
TAVARES, John	2	0	1	1	-3	0	NYI 2014, TOR 2022
TERAVAINEN, Teuvo	2	1	1	2	2	0	CHI 2016, CAR 2023
THEODORE, Shea	1	0	0	0	-2	0	VGK 2021
THOMAS, Robert	1	0	2	2	E	0	STL 2022
THOMPSON, Nate	1	1	0	1	1	0	OTT 2017
THOMPSON, Tage	1	1 0	1 0	2 0	1 -2	10 0	BUF 2022 SJS 2015
THORNTON, Joe THORNTON, Shawn	1	0	0	0	-2 E	5	BOS 2010
TIMMINS, Conor	1	0	0	0	-1	0	COL 2021
TIMONEN, Kimmo	2	0	0	0	1	4	PHI 2010, PHI 2012
TIPPETT, Owen	1	2	0	2	-4	Ö	PHI 2024
TKACHUK, Matthew	1	0	Ö	0	-1	Ö	CGY 2019
TOEWS, Devon	1	1	1	2	1	0	COL 2021
TOEWS, Jonathan	6	2	5	7	-2	6	CHI 2009, CHI 2014, CHI 2015, CHI 2016, CHI 2017, CHI 2019
TOFFOLI, Tyler	3	4	0	4	3	0	LAK 2015, LAK 2020, NJD 2024
TOLVANEN, Eeli	2	1	1	2	1	0	NSH 2022, SEA 2024
TOMASINO, Philip	1	0	1	1	Е	0	NSH 2022
TOOTOO, Jordin	1	0	0	0	-1	0	CHI 2017
TORRES, Raffi	1	0	0	0	-1	0	EDM 2003
TRENIN, Yakov	1	0	0	0	Е	0	NSH 2022
TROCHECK, Vincent	1	2	1	3	1	2	NYR 2024
TROUBA, Jacob	1	0	0	0	-1	0	NYR 2024
TUCH, Alex	2	1	0	1	2	2	VGK 2021, BUF 2022
TURRIS, Kyle	2	0	0	0	E	0	OTT 2014, NSH 2020
UPSHALL, Scottie	1	0	0	0	E	0	STL 2017
VAAKANAINEN, Urho	1	0	1	1	E	0	BOS 2021
van RIEMSDYK, James	7 3	3	3 1	6 1	-1	2	PHI 2010, PHI 2012, TOR 2014, TOR 2017, TOR 2018, PHI 2019, PHI 2021
van RIEMSDYK, Trevor	3	0 0	0	0	-2 E	0	CHI 2016, CHI 2017, WSH 2023
VANDEVELDE, Chris VANEK, Thomas	4	1	1	2	-1	0 4	PHI 2017 BUF 2008, NYI 2014, MIN 2016, DET 2017
VARONE, Phil	1	0	0	0	E	0	PHI 2019
VATRANO, Frank	1	0	0	0	-1	0	BOS 2016
VERSTEEG, Kris	3	2	1	3	-1 -1	0	CHI 2009, CHI 2014, CHI 2015
VESEY, Jimmy	2	0	Ó	0	Ē	0	NYR 2018, NYR 2024
VISNOVSKY, Lubomir	1	0	0	0	-1	0	NYI 2014
VITALE, Joe	1	Ö	0	0	-2	Ö	PIT 2014
,	•	-	•	-	_	•	

Skater	GP	G	Α	Р	+/-	PIM	Team(s)
VLASIC, Marc-Edouard	1	0	0	0	-1	0	SJS 2015
VOLCHENKOV, Anton	1	0	0	0	-2	0	NJD 2014
VORACEK, Jakub	3	2	2	4	2	0	PHI 2012, PHI 2017, PHI 2019
VOYNOV, Slava	1	0	0	0	-1	2	LAK 2014
VRANA, Jakub	1	1	0	1	1	0	WSH 2018
WAGNER, Austin	1	0	0	0	Ε	0	LAK 2020
WAGNER, Chris	2	0	1	1	Е	0	BOS 2019, BOS 2021
WAHLSTROM, Oliver	1	0	0	0	Ε	0	NYI 2024
WALKER, Matt	1	0	0	0	-1	0	CHI 2009
WALKER, Sean	2	0	1	1	Ε	0	LAK 2020, PHI 2024
WARD, Joel	1	0	0	0	-1	0	WSH 2015
WATSON, Austin	1	Ö	0	Ö	-2	Ö	NSH 2020
WEAL, Jordan	1	Ö	Ö	Ö	-1	Ö	PHI 2017
WEBER, Shea	1	Ö	0	Ö	É	Ö	MTL 2017
WEBER, Yannick	1	Ö	Ö	Ö	-1	Ö	MTL 2011
WEEGAR, MacKenzie	1	Ö	2	2	-2	Ö	CGY 2023
WEISE, Dale	2	Ö	1	1	-1	2	MTL 2016, PHI 2017
WENNBERG, Alexander	1	Ö	0	Ö	Ė	0	SEA 2024
WHEELER, Blake	3	Ö	Ő	Ö	-2	Ö	BOS 2010, WPG 2016, WPG 2019
WHITE, Ryan	1	Ö	0	0	Ē	0	MTL 2011
WHITECLOUD, Zach	2	Ö	1	1	Ē	Ö	VGK 2021, VGK 2024
WHITNEY, Ryan	1	0	0	Ö	Ē	0	PIT 2008
WIDEMAN, Dennis	1	0	0	0	Ē	0	BOS 2010
WIERCIOCH, Patrick	1	Ö	0	0	1	0	OTT 2014
WILLIAMS, Justin	2	0	0	0	-1	0	LAK 2014, LAK 2015
WILSON, Garrett	1	0	0	0	Ė	2	PIT 2019
WILSON, Scott	1	0	1	1	1	0	PIT 2017
WILSON, Tom	3	1	1	2	1	4	WSH 2015, WSH 2018, WSH 2023
WINGELS, Tommy	1	Ö	1	1	1	0	SJS 2015
WINNIK, Daniel	1	0	Ö	Ö	Ė	0	ANA 2014
WISNIEWSKI, James	2	0	0	0	-1	2	CHI 2009, MTL 2011
YAMAMOTO, Kailer	1	0	0	0	1	0	SEA 2024
YORK, Cam	1	0	0	0	-3	0	PHI 2024
YORK, Mike	1	0	0	0	-1	0	EDM 2003
ZACHA, Pavel	1	0	0	0	Ė	0	BOS 2023
ZADOROV, Nikita	2	0	0	0	-2	0	COL 2020, CGY 2023
ZAITSEV, Nikita	2	0	0	0	-3	0	TOR 2017, TOR 2018
ZAJAC, Travis	1	1	0	1	E	0	NJD 2014
ZAMULA, Egor	1	0	1	1	Ē	0	PHI 2024
ZEDNIK, Richard	1	2	0	2	2	0	MTL 2003
ZETTERBERG, Henrik	4	0	7	7	4	0	DET 2009, DET 2014, DET 2016, DET 2017
ZIBANEJAD, Mika	3	1	0	1	-1	0	OTT 2014, NYR 2018, NYR 2024
ZIDLICKY, Marek	1	0	1	1	-1 -2	2	NJD 2014
	1	0	0	0	- <u>-</u> -1	0	PHI 2012
ZOLNIERCZYK, Harry ZUBRUS, Dainius	1	0	0	0	-1 -2	0	NJD 2014
ZUCCARELLO, Mats	4	2	3	5	-2 2	2	NYR 2014 NYR 2014 (x2), NYR 2018, MIN 2022
	2	0	ა 0	0	∠ -1	0	
ZUCKER, Jason	۷	U	U	U	-1	U	MIN 2016, PIT 2023

* * * * *

Goaltender	GP	w	L	т от	GAA	SV%	so	Team(s)
ALLEN, Jake	1	1	0	0	1.00	.957	0	STL 2017
ANDERSEN, Frederik	3	2	1	0	3.88	.885	0	ANA 2014, TOR 2017, TOR 2018, CAR 2023
ANDERSON, Craig	3	3	Ö	0	1.33	.958	1	OTT 2014, OTT 2017, TOK 2016, CAR 2023
AULD, Alex	3	J	U	DNP		.550	'	MTL 2011
BERNIER, Jonathan	1	1	0	0	1.85	.953	0	TOR 2014
BIBEAU, Antoine	·	-	Ū	DNP		.000	·	TOR 2017
BINNINGTON, Jordan	1	1	0	0	4.00	.879	0	STL 2022
BIRON, Martin				DNP				NYR 2012
BISHOP, Ben	1	1	0	0	2.00	.939	0	DAL 2020
BOBROVSKY, Sergei	1	0	1	0	3.07	.909	0	PHI 2012
BOUCHER, Brian				DNP				PHI 2010
BRODEUR, Martin	1	0	1	0	9.00	.714	0	NJD 2014
BROSSOIT, Laurent				DNP				WPG 2019
BRYZGALOV, Ilya				DNP				PHI 2012
CAMPBELL, Jack			•	DNP		004	•	EDM 2023
CONDON, Mike	1	1	0	0	1.00	.964	0	MTL 2016, OTT 2017
CONKLIN, Ty	3 1	2 0	1	0 0	2.94	.907	0	EDM 2003, PIT 2008, DET 2009
COREAU, Jared	4	1	0 3	1 0	4.90 3.03	.821 .911	0 0	DET 2017
CRAWFORD, Corey DACCORD, Joey	1	1	0	0	0.00	1.000	1	CHI 2014, CHI 2015, CHI 2016, CHI 2017 SEA 2024
DANSK, Oscar	ı	ı	U	DNP		1.000	1	VGK 2021
DARLING, Scott	1	0	0	0	3.11	.889	0	CHI 2016, CHI 2017
DAWS, Nico	1	1	0	0	3.00	.938	0	NJD 2024
DELIA, Collin	·		Ü	DNP		.000	Ü	CHI 2019
DeSMITH, Casey	1	0	1	0	2.81	.905	0	PIT 2019, PIT 2023
DRIEDGER, Chris				DNP			•	SEA 2024
DUBNYK, Devan	1	1	0	0	1.00	.969	0	MIN 2016
ELLIOTT, Brian	2	1	0	0	3.01	.927	0	PHI 2019, PHI 2021, TBL 2022
ERSSON, Samuel	1	0	1	0	5.14	.872	0	PHI 2024
FLEURY, Marc-Andre	3	0	3	0	3.72	.901	0	PIT 2011, PIT 2014, PIT 2017, VGK 2021
FRANCOUZ, Pavel	1	0	1	0	3.54	.857	0	COL 2020
GARON, Mathieu				DNP				MTL 2003
GRUBAUER, Philipp	2	1	0	0	1.76	.932	0	WSH 2018, COL 2020, COL 2021
GUSTAVSSON, Jonas				DNP				BOS 2016, EDM 2016
HALAK, Jaroslav		•		DNP		700	•	BOS 2019, BOS 2021
HART, Carter	1	0	1	0	9.00	.739	0	PHI 2021
HELLEBUYCK, Connor	2 1	1 1	1 0	0 0	2.04	.935 1.000	0 1	WPG 2016, WPG 2019
HILLER, Jonas HOLTBY, Braden	2	2	0	0	0.00 2.00	.938	0	ANA 2014 WSH 2015, WSH 2018
HOWARD, Jimmy	1	0	0	1	1.85	.923	0	DET 2014, DET 2016
HUET, Cristobal	1	0	1	0	8.29	.800	0	CHI 2009
HUSSO, Ville		Ü	•	DNP	. 0.20	.000	· ·	STL 2022
HUTCHINSON, Michael				DNP				WPG 2016
HUTTON, Carter				DNP	i			STL 2017
JARRY, Tristan	1	0	0	0	0.00	1.000	0	PIT 2023
JOHNSON, Brent				DNP	•			PIT 2011
JOHNSON, Chad				DNP				BUF 2018
JONES, Martin				DNP				LAK 2014, LAK 2015
KAHKONEN, Kaapo	1	0	0	0	0.00	1.000	0	MIN 2022
KALLGREN, Erik				DNP				TOR 2022
KARLSSON, Henrik	4	0	0	DNP		4 000	0	CGY 2011
KHABIBULIN, Nikolai	1	0	0	0 DNP	0.00	1.000	0	CHI 2009
KHUDOBIN, Anton	4	4	0		0.00	1.000	4	DAL 2020 CGY 2011
KIPRUSOFF, Miikka KUEMPER, Darcy	1 1	1 0	0 1	0 0	4.00	.886	1 0	MIN 2016, WSH 2023
LACK, Eddie	1	0	1	0	3.06	.889	0	VAN 2014
LEHNER, Robin	1	0	Ö	1	2.87	.929	0	OTT 2014, BUF 2018
LEIGHTON, Michael	1	0	0	1	1.94	.923	0	PHI 2010
LINDGREN, Charlie	•	•	Ū	DNP		.0_0	Ū	WSH 2023
LUNDQVIST, Henrik	4	4	0	0	1.98	.934	0	NYR 2012, NYR 2014 (x2), NYR 2018
LUONGO, Roberto			_	DNP			•	VAN 2014
MARKSTROM, Jacob	1	0	1	0	4.13	.875	0	CGY 2023
MASON, Steve				DNP				PHI 2017
McELHINNEY, Curtis	1	0	0	0	0.00	1.000	0	TOR 2018
MILLER, Ryan	1	0	0	1	0.92	.960	0	BUF 2008
MRAZEK, Petr	2	1	1	0	3.55	.891	0	DET 2014, DET 2016, DET 2017, TOR 2022
MURRAY, Matt	2	1	0	1	2.95	.920	0	PIT 2017, PIT 2019

Goaltender	GP	W	L	Т	ОТ	GAA	SV%	so	Team(s)			
NABOKOV, Evgeni	1	0	1		0	2.04	.941	0	NYI 2014			
NEUVIRTH, Michal	1	0	1		0	4.00	.862	0	WSH 2011, PHI 2017			
NIEMI, Antti	1	0	1		0	2.04	.931	0	SJS 2015, MTL 2017			
OSGOOD, Chris					- DNP			DET 2009				
PATERA, Jiri					VGK 2024							
PAVELEC, Ondrej				NYR 2018								
PETERS, Justin				WSH 2015								
PETERSEN, Cal				LAK 2020, PHI 2024								
PICKARD, Calvin					COL 2016							
POULIN, Kevin	DNP NYI 2014											
PRICE, Carey	2	0	2		0	3.06	.919	0	MTL 2011, MTL 2017			
QUICK, Jonathan	3	2	1		Ö	1.34	.953	Ö	LAK 2014, LAK 2015, LAK 2020, NYR 2024			
RAANTA, Antti	· ·	_	-		- DNP		.000	Ū	CHI 2014, CHI 2015, CAR 2023			
RASK, Tuukka	3	2	1		0	3.34	.885	0	BOS 2010, BOS 2016, BOS 2019, BOS 2021			
REIMER, James	Ū	_	•		- DNP		.000	Ū	TOR 2014			
RINNE, Pekka	1	0	1		0	4.18	.886	0	NSH 2020			
RITTICH, David	1	0	Ö		1	1.90	.956	0	CGY 2019, NSH 2022			
SABOURIN, Dany	'	Ū	O		- DNP	1.00	.000	· ·	PIT 2008			
SAROS, Juuse	1	0	1		0	3.10	.909	0	NSH 2020, NSH 2022			
SCHMID, Akira	'	Ū	•		- DNP	0.10	.000	· ·	NJD 2024			
SCHNEIDER, Cory	1	0	0		0	3.00	.800	0	NJD 2014			
SCRIVENS, Ben	'	Ū	O		- DNP		.000	· ·	MTL 2016			
SHESTERKIN, Igor	1	1	0		0	5.25	.878	0	NYR 2024			
SKINNER, Stuart	1	1	0		0	2.01	.923	0	EDM 2023			
SOROKIN, Ilya	1	Ö	0		1	5.98	.865	0	NYI 2024			
STALOCK, Alex	'	U	O		- DNP	0.00	.000	O	SJS 2015			
SWAYMAN, Jeremy					- DNP				BOS 2023			
TALBOT, Cam	2	1	1		0	3.60	.898	1	NYR 2014 (x2), EDM 2016, PHI 2019, CGY 2019, MIN 2022			
THEODORE, Jose	1	1	Ö	0	0	3.00	.919	Ö	MTL 2003			
THIBAULT, Jocelyn	!	'	U	•	- DNP		.010	U	BUF 2008			
THOMAS, Tim	1	1	0		0	0.97	.960	0	BOS 2010			
THOMPSON, Logan	1	Ö	1		0	3.16	.889	0	VGK 2024			
TOKARSKI, Dustin	'	U			- DNP		.003	U	BUF 2022			
ULLMARK, Linus	1	1	0		0	1.01	.963	0	BOS 2023			
VALIQUETTE, Steve	'	'	U		- DNP	1.01	.505	U	EDM 2003			
VARLAMOV, Semyon	2	1	1		0	2.51	.917	0	WSH 2011, COL 2016, NYI 2024			
VASILEVSKIY, Andrei	1	1	0		0	2.00	.929	0	TBL 2022			
VLADAR, Dan	'	'	U		- DNP		.929	U	CGY 2023			
WARD, Cam	1	0	1	_	0	3.06	.914	0	CHI 2019			
WERNER, Adam	I	U	I		. DNP	3.00	.514	U	COL 2019			
					- DNP - DNP				PIT 2014			
ZATKOFF, Jeff					- DINP				FII 2014			

* * * * *

Head Coach	GC	W	L	Т	ОТ	Р%	Team(s)
BABCOCK, Mike	4	2	1		1	.625	DET 2009, DET 2014, TOR 2017, TOR 2018
BEDNAR, Jared	2	1	1		0	.500	COL 2020, COL 2021
BERUBE, Craig	1	1	0		0	1.000	STL 2022
BLASHILL, Jeff	2	1	0		1	.750	DET 2016, DET 2017
BOUCHER, Guy	1	1	0		0	1.000	OTT 2017
BOUDREAU, Bruce	2	2	0		0	1.000	WSH 2011, ANA 2014
BOWNESS, Rick	1	1	0		0	1.000	DAL 2020
BRIND'AMOUR, Rod	1	1	0		0	1.000	CAR 2023
BYLSMA, Dan	2	0	2		0	.000	PIT 2011, PIT 2014
CAPUANO, Jack	1	0	1		0	.000	NYI 2014
CARLYLE, Randy	1	1	0		0	1.000	TOR 2014
CASSIDY, Bruce	3	2	1		Ö	.667	BOS 2019, BOS 2021, VGK 2024
COLLITON, Jeremy	1	0	1		Ő	.000	CHI 2019
COOPER, Jon	1	1	0		Ö	1.000	TBL 2022
DeBOER, Peter	2	Ö	2		0	.000	NJD 2014, VGK 2021
EVASON, Dean	1	0	1		0	.000	MIN 2022
GORDON, Scott	1	1	Ö		0	1.000	PHI 2019
GRANATO, Don	1	1	0		0	1.000	BUF 2022
HAKSTOL, Dave	2	1	1		0	.500	PHI 2017, SEA 2024
HITCHCOCK, Ken	1	1	Ó		0	1.000	STL 2017
HOUSLEY, Phil	1	0	0		1	.500	BUF 2018
HUSKA, Ryan	1	0	1		0	.000	CGY 2023
HYNES, John	1	0	1		0	.000	NSH 2022
	4	_	2		_		
JULIEN, Claude	1	2	1	0	0 0	.500	MTL 2003, BOS 2010, BOS 2016, MTL 2017
KEEFE, Sheldon	5	0			_	.000	TOR 2022
LAVIOLETTE, Peter		1	3		1	.300	PHI 2010, PHI 2012, NSH 2020, WSH 2023, NYR 2024
MacLEAN, Paul	1	1	0		0	1.000	OTT 2014
MacTAVISH, Craig	1	0	1	0	0	.000	EDM 2003
MARTIN, Jacques	1	0	1		0	.000	MTL 2011
MAURICE, Paul	2	1	1		0	.500	WPG 2016, WPG 2019
McLELLAN, Todd	3	2	1		0	.667	SJS 2015, EDM 2016, LAK 2020
MONTGOMERY, Jim	1	1	0		0	1.000	BOS 2023
PETERS, Bill	1	0	0		1	.500	CGY 2019
QUENNEVILLE, Joel	5	1	4		0	.200	CHI 2009, CHI 2014, CHI 2015, CHI 2016, CHI 2017
ROY, Patrick	2	0	1		1	.250	COL 2016, NYI 2024
RUFF, Lindy	2	1	0		1	.750	BUF 2008, NJD 2024
SULLIVAN, Mike	3	1	1		1	.500	PIT 2017, PIT 2019, PIT 2023
SUTTER, Brent	1	1	0		0	1.000	CGY 2011
SUTTER, Darryl	2	1	1		0	.500	LAK 2014, LAK 2015
THERRIEN, Michel	2	2	0		0	1.000	PIT 2008, MTL 2016
TORCHETTI, John	1	1	0		0	1.000	MIN 2016
TORTORELLA, John	3	1	2		0	.333	NYR 2012, VAN 2014, PHI 2024
TROTZ, Barry	2	2	0		0	1.000	WSH 2015, WSH 2018
VIGNEAULT, Alain	4	3	1		0	.750	NYR 2014 (x2), NYR 2018, PHI 2021
WOODCROFT, Jay	1	1	0		0	1.000	EDM 2023

OUTDOOR NHL GAME STANDINGS AND TRENDS

Discover NHL Winter Classic Participants in Red/Italics

Franchise	GP	w	L	т	ОТ	GF	GA	Outdoor Games Played
Anaheim Ducks	1	1	0		0	3	0	2014 SS-LA
Boston Bruins	5	4	1		0	16	12	2010 WC, 2016 WC, 2019 WC, 2021 LT-SUN, 2023 WC
Buffalo Sabres	3	1	0		2	8	7	2008 WC, 2018 WC, 2022 HC
Calgary Flames	3	1	1		1	7	7	2011 HC, 2019 HC, 2023 HC
Carolina Hurricanes	1	1	0		0	4	1	2023 SS
Chicago Blackhawks	6	1	5		0	15	24	2009 WC, 2014 SS-CHI, 2015 WC, 2016 SS-MIN, 2017 WC, 2019 WC
Colorado Avalanche	3	1	2		0	7	10	2016 SS-COL, 2020 SS, 2021 LT-SAT
Dallas Stars	1	1	0		0	4	2	2020 WC
Detroit Red Wings	4	2	0		2	17	15	2009 WC, 2014 WC, 2016 SS-COL, 2017 CC
Edmonton Oilers	3	2	1	0	0	11	6	2003 HC, 2016 HC, 2023 HC
Los Angeles Kings	3	2	1		0	5	5	2014 SS-LA, 2015 SS, 2020 SS
Minnesota Wild	2	1	1		0	10	7	2016 SS-MIN, 2022 WC
Montreal Canadiens	4	2	2	0	0	9	11	2003 HC, 2011 HC, 2016 WC, 2017 NC
Nashville Predators	2	0	2		0	4	7	2020 WC, 2022 SS
New Jersey Devils	2	1	1		0	9	10	2014 SS-NY, 2024 SS
New York Islanders	2	0	1		1	6	8	2014 SS-NY, 2024 SS
New York Rangers	5	5	0		0	21	13	2012 WC, 2014 SS-NY (2 GP), 2018 WC, 2024 SS
Ottawa Senators	2	2	0		0	7	2	2014 HC, 2017 NC
Philadelphia Flyers	6	1	4		1	15	25	2010 WC, 2012 WC, 2017 SS, 2019 SS, 2021 LT-SUN, 2024 SS
Pittsburgh Penguins	6	2	3		1	12	17	2008 WC, 2011 WC, 2014 SS-CHI, 2017 SS, 2019 SS, 2023 WC
San Jose Sharks	1	0	1		0	1	2	2015 SS
Seattle Kraken	1	1	0		0	3	0	2024 WC
St. Louis Blues	2	2	0		0	10	5	2017 WC, 2022 WC
Tampa Bay Lightning	1	1	0		0	3	2	2022 SS
Toronto Maple Leafs	4	2	2		0	12	16	2014 WC, 2017 CC, 2018 SS, 2022 HC
Vancouver Canucks	1	0	1		0	2	4	2014 HC
Vegas Golden Knights	2	0	2		0	2	6	2021 LT-SAT, 2024 WC
Washington Capitals	4	3	1		0	12	9	2011 WC, 2015 WC, 2018 SS, 2023 SS
Winnipeg Jets	2	1	1		0	2	4	2016 HC, 2019 HC

TRENDS

^{*} Home teams are 21-16-4 in the League's 41 outdoor games to date, including a 16-4-2 record in the last 22 such contests. Road teams are 20-17-4 overall.

^{*} Teams that score first are 24-12-5 in the NHL's 41 outdoor games, including a 19-6-3 record in the last 28 such contests.

^{*} Twenty of the League's 41 outdoor games have featured a comeback win (48.8%), including nine of the last 16.

^{*} Eight of the NHL's 41 outdoor games have required overtime, with six decided in the 5-minute extra session and two determined in a shootout.

BUILDING AN ICE RINK FOR AN OUTDOOR NHL GAME

Constructing an NHL-caliber ice rink outdoors at a facility designed for a sport other than hockey is a unique challenge. Much more than taking a garden hose into your backyard and flooding an area, for its outdoor games, the National Hockey League uses special equipment, expertise and technology to create an ice rink fit for the best hockey players in the world.

The most important aspects of making outdoor ice for an NHL game are ensuring the conditions meet all of the safety standards required for the players and providing all of the tools necessary for an NHL game. To accommodate its outdoor games, the NHL designed and built a one-of-a-kind mobile refrigeration unit and rink system.

The main function of the 53-foot, 300-ton capacity refrigeration unit is to perform the key function of making a great sheet of ice – to remove heat from the surface and stabilize the temperature.

To do this, the unit pumps as much as 3,000 gallons of glycol coolant into custom-made aluminum trays that are configured on the field of the stadium. Running through a series of hoses from the refrigeration unit to the field, the glycol chills the trays in order to keep the ice near its ideal surface temperature of 22°F/6°C. Following the placement of the ice trays, the rink boards are installed.

Once the boards are up and the ideal surface temperature is attained, the actual process of building the ice begins. In an NHL arena, the ice is built to a thickness of approximately 1-1.25 inches. An outdoor rink, however, requires up to 2 inches of ice thickness to help withstand the more extreme elements. While many speculate that it takes special water to create the ice, the water used is the same tap water provided into everyone's homes.



Water is added as slowly as possible, in as fine a mist as the process will allow. Workers pass the spray wand over the ice rink hundreds of times, providing a more-even freeze and better-quality playing surface. Each inch of ice thickness requires approximately 10,000 gallons of water. For finishing touches, the ice surface is whitened using approximately 350 gallons of water-soluble paint. The lines and logos then are painted and placed on the surface, with more ice built on top.

Once constructed, monitoring the status of the ice is a 24-hour job. To help this process, a high-tech system called "Eye on the Ice" is embedded in the surface. The technology provides updates on temperatures at different areas of the ice, signaling an alert prompting the need to pump more glycol or engage the in-line heating system in case the weather gets too cold.

#####